IBA Review of the FY 2019-2023 Five-Year Capital Infrastructure Planning Outlook

City Council, Item 201

February 5, 2018

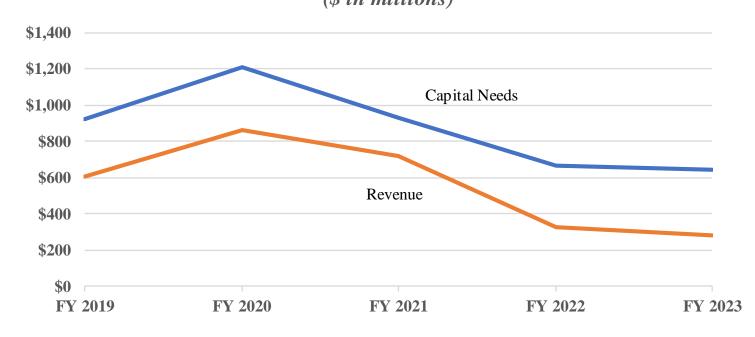




Overview of Mayor's Outlook

The Outlook projects a decrease in needs and funding due to completion of Phase I of Pure Water





Projected Expenditures on Capital Needs

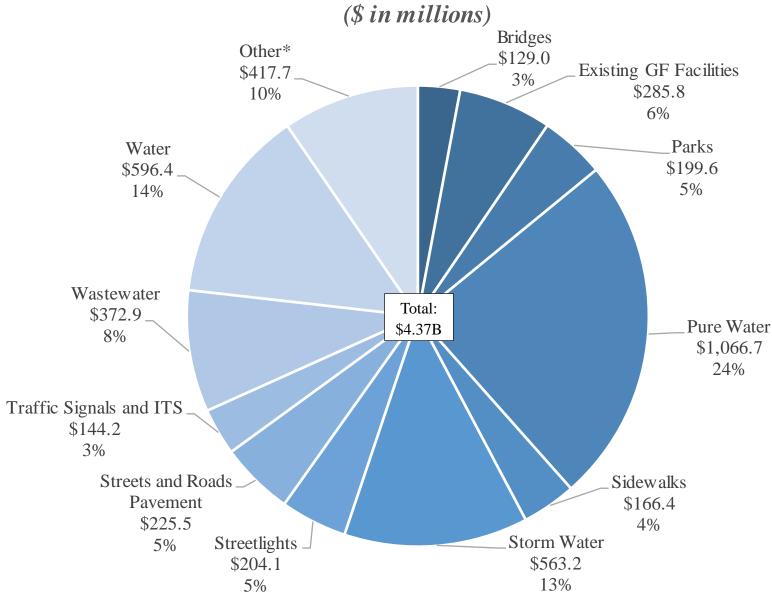
Capital needs increased by \$72.4 million, 1.7%, over last year's five year outlook

- Existing CIP project needs (\$3.96 billion) + Newly identified capital needs (\$415 million) = Total projected expenditures (\$4.37 billion)
- Largest increase in capital needs over last year:
 - Storm water, water, existing General Fund facilities, sidewalks, and street and road modifications
- Largest <u>new</u> capital needs identified:
 - Expenses derived from General Fund facilities condition assessment and park amenities condition assessment; and Fire Station 1 (1st and B Street)



Office of the Independent Budget Analyst

FY 2019 - 2023 Projected Expenditures on Needs by Asset



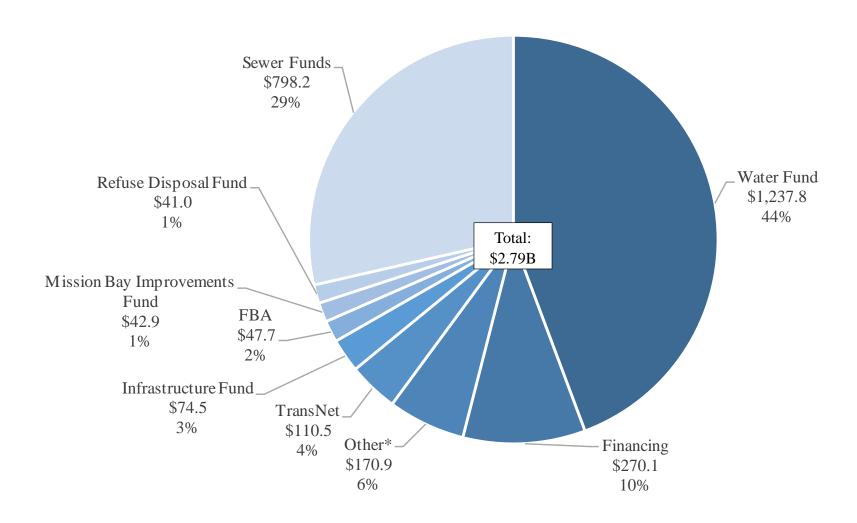
Projected Available Funding

Available funding decreased by \$231.4 million, 7.7%, over last year's CIP Outlook

- More conservative projections for Community Development Block Grant and facilities benefit assessment revenue
- Lower federal grant for bridge project
- Public Utilities Department revenue projections decreased

Office of the Independent Budget Analyst

FY 2019 - 2023 Projected Funding by Source (\$ in millions)



Projected Funding Gap

Funding gap of \$1.58 billion attributed to General Fund assets

				Percent of
				Needs
Asset Type	Need	Funding	Gap	Funded
Storm Water	\$ 563,249,030	\$ 104,384,826	\$ 458,864,204	18.5%
Streetlights	204,100,000	1,419,100	202,680,900	0.7%
Existing GF Facilities	285,789,324	120,646,961	165,142,363	42.2%
Parks	199,611,687	44,721,636	154,890,051	22.4%
Sidewalks	166,366,076	14,350,900	152,015,176	8.6%
Traffic Signals and ITS	144,217,600	10,915,000	133,302,600	7.6%
Bike Facilities	121,627,047	5,900,000	115,727,047	4.9%
Bridges	128,991,685	28,104,658	100,887,027	21.8%
Streets and Roads - Modifications	113,993,993	59,546,569	54,447,424	52.2%
New Fire Stations	69,121,532	39,679,916	29,441,616	57.4%
New Lifeguard Stations	6,319,967	0	6,319,967	0.0%
New Libraries	8,342,000	4,212,410	4,129,590	50.5%
New Police Stations	-	-	-	0.0%
Streets and Roads - Pavement	225,500,000	 225,500,000	-	100.0%
General Fund Asset Total	\$ 2,237,229,941	\$ 659,381,976	\$ 1,577,847,965	29.5%

Notable General Fund Asset Needs

Many General Fund asset needs identified, 29.5% funded

- Capital needs for many asset types driven by departmentset goals or asset management plan
 - Bike facilities: Install at least 50 bike lane miles per year
 - Existing General Fund facilities: Draft facilities asset management plan to achieve Council-approved service level standard
 - Sidewalks: repair and replace by FY 2024; install 62.5 miles in 10 years
 - Traffic signals: upgrade traffic signal communication and technology and install all signals identified on needs list by FY 2028

Mayoral CIP Priorities

Priorities reflected in allocation of flexible funding sources

Future Financing Proceeds Projected Allocations for FY 2019-FY2023

	T	otal Funding Over	
Asset Type		Outlook Period	Distribution
Streets and Roads - Pavement	\$	106,019,027	39.3%
Existing General Fund Facilities		104,248,696	38.6%
Storm Water		45,871,601	17.0%
New Fire Stations		13,960,676	5.2%
Total	1 \$	270,100,000	100.0%

Infrastructure Fund Projected Allocations for FY 2019-FY2023

	7	Cotal Funding Over	
Asset Type		Outlook Period	Distribution
Storm Water	\$	58,513,225	78.5%
Streets and Roads - Pavement		15,986,775	21.5%
Total	\$	74,500,000	100.0%

Opportunities for Council to Set Priorities

Council can set CIP priorities in a variety of ways

- Review and approval of Proposed CIP Budget
- Budget priority memoranda
- CIP priorities through online survey
- Approving appropriations through individual Council items or budget monitoring reports
- Approval of commercial paper project list
- Approving service level standards (e.g. park amenities and fire stations)

Items to Keep In Mind for CIP Budget Review

- Operational costs should be considered with new facilities and increased investment for certain assets
- Weighing in on commercial paper project list and setting service level standards are significant opportunities for Council
- Until asset management strategies implemented, CIP Outlook best comprehensive resource to inform CIP budget decisions