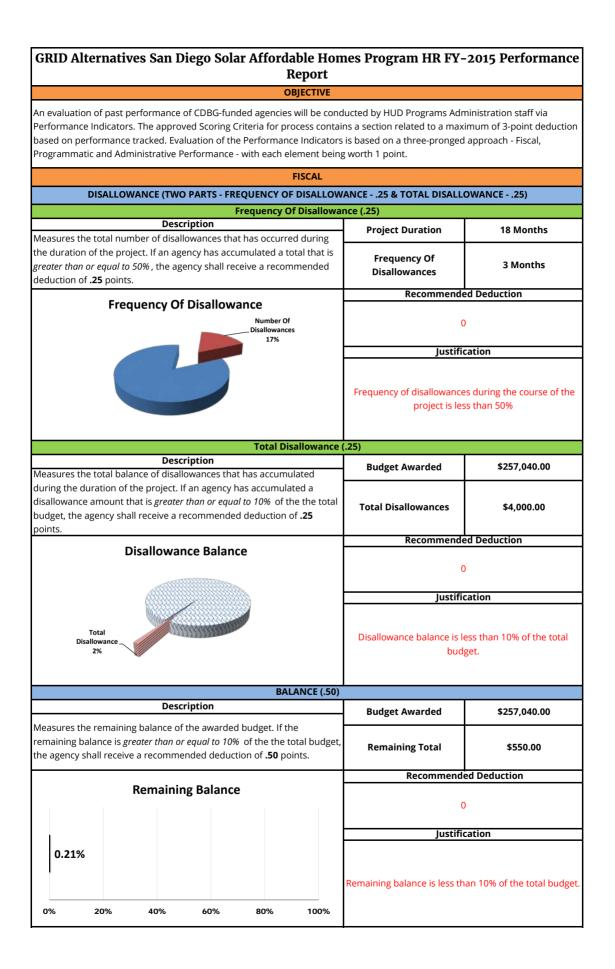
Arc of San Diego North Shores Renovations for People with Disabilities NCIP FY-2015 Performance Report

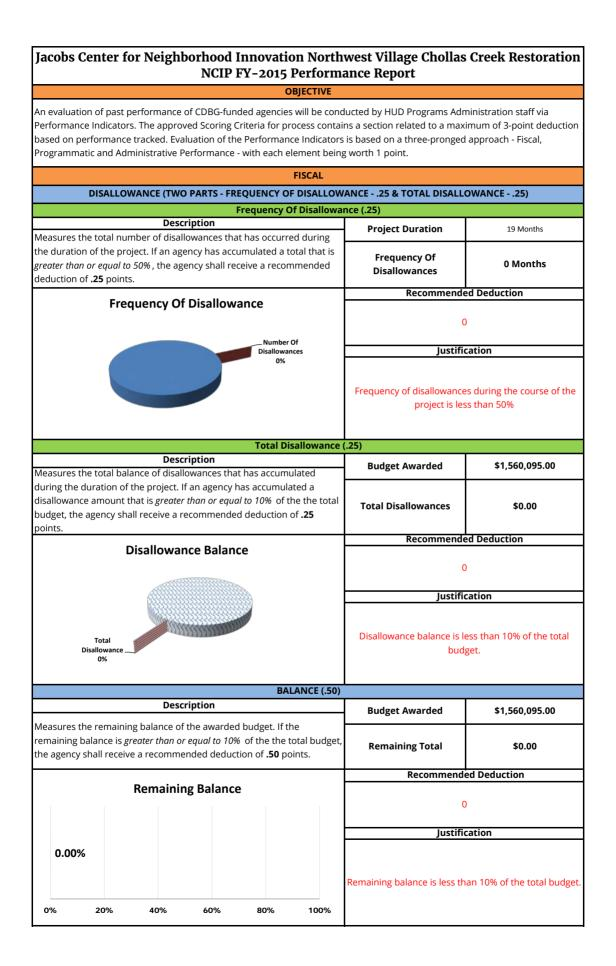
OBJECTIVE

FISCAL		
DISALLOWANCE (TWO PARTS - FREQUENCY OF DISALLOW	ANCE25 & TOTAL DISALL	OWANCE25)
Frequency Of Disallowa	nce (.25)	
Description	Project Duration	18 Months
Measures the total number of disallowances that has occurred during the duration of the project. If an agency has accumulated a total that is <i>greater than or equal to 50%</i> , the agency shall receive a recommended	Frequency Of Disallowances	1 Months
deduction of .25 points.		
Frequency Of Disallowance	Recommende	ed Deduction
Number Of Disallowances	0	
6%	Justifi	cation
	Frequency of disallowance project is les	· · · · · · · · · · · · · · · · · · ·
Total Disallowance	(.25)	
Description Measures the total balance of disallowances that has accumulated	Budget Awarded	\$241,860.00
during the duration of the project. If an agency has accumulated a disallowance amount that is <i>greater than or equal to 10%</i> of the the total budget, the agency shall receive a recommended deduction of .25 points.	Total Disallowances	\$11,244.46
	Recommende	ed Deduction
Disallowance Balance	0 Justification Disallowance balance is less than 10% of the total budget.	
Total Disallowance 4%		
BALANCE (.50)		
Description	Budget Awarded	\$241,860.00
Measures the remaining balance of the awarded budget. If the remaining balance is <i>greater than or equal to 10%</i> of the the total budget, the agency shall receive a recommended deduction of .50 points.	Remaining Total	\$0.00
	Recommend	ed Deduction
Remaining Balance	0	
	Justification	
0.00%	Remaining balance is less th	an 10% of the total budget.

PROGRAMMATIC			
NUMERIC GOALS (MAX DEDUCTION - 1 POINT)			
Description Measures the agency's goal outcome. If the agency completes at <i>least</i> 80% of their goals, 0 points shall be recommended for deducation. If	Arc of San Diego's Goals	187	
<i>between 51%-71%</i> of their goals, .50 points shall be recommended for deducation. If <i>50% or less</i> of goals are completed, 1 full point shall be recommended for deduction.	Served	187	
	Recommende	d Deduction	
Clients Served	0		
100%	Justific	ation	
0% 20% 40% 60% 80% 100% 120%	Agency completed at lea	ast 80% of their goals.	
ADMINISTRATIVE			
MPR SUBMISSIONS (MAX DEDU	CTION -1 POINT)		
Description	Project Duration	19 Months	
Measures the agency's ability to submit MPR documents on time. If the agency submits <i>26% or more</i> MPRs late, they shall receive a recommended deduction of 1 point.	Number of Months w/Late Submissions	5 Months	
	Recommende	d Deduction	
MPR Submissions	-1		
	Justification		
Late MPR Submissions 29%	26% or more MPRs were submitted late		
TOTAL RECOMMENDED D	EDUCTION		
-1			



PROGRAMMATI				
NUMERIC GOALS (MAX DEDUCTION - 1 POINT)				
Description Measures the agency's goal outcome. If the agency completes at <i>least</i> 80% of their goals, 0 points shall be recommended for deducation. If	GRID Alternatives's Goals 60			
<i>between</i> 51%-71% of their goals, .50 points shall be recommended for deducation. If <i>50% or less</i> of goals are completed, 1 full point shall be recommended for deduction.	Served	62		
	Recommended	Deduction		
Clients Served	0			
103%	Justifica	ation		
0% 20% 40% 60% 80% 100% 120%	Agency completed at lea	st 80% of their goals.		
ADMINISTRATIV	ADMINISTRATIVE			
MPR SUBMISSIONS (MAX DEDU	CTION -1 POINT)			
Description	Project Duration	19 Months		
Measures the agency's ability to submit MPR documents on time. If the agency submits <i>26% or more</i> MPRs late, they shall receive a recommended deduction of 1 point.	Number of Months w/Late Submissions	4 Months		
	Recommended	Deduction		
MPR Submissions	0			
	Justifica	ation		
Late MPR Submissions 25%	25% or less of MPRs w	ere submitted late		
TOTAL RECOMMENDED D	EDUCTION			
0				



PROGRAMMATIC			
NUMERIC GOALS (MAX DEDUCTION - 1 POINT)			
Description Measures the agency's goal outcome. If the agency completes at <i>least</i> 80% of their goals, 0 points shall be recommended for deducation. If	Jacobs Center for Neighborhood Innovation's Goals	1	
<i>between</i> 51%-71% of their goals, .50 points shall be recommended for deducation. If 50% or less of goals are completed, 1 full point shall be recommended for deduction.	Served	1	
	Recommende	ed Deduction	
Clients Served	C)	
100%	Justific	cation	
0% 20% 40% 60% 80% 100% 120%	Agency completed at le	ast 80% of their goals.	
ADMINISTRATIVE			
MPR SUBMISSIONS (MAX DEDUC	CTION -1 POINT)		
Description	Project Duration	24 Months	
Measures the agency's ability to submit MPR documents on time. If the agency submits <i>26% or more</i> MPRs late, they shall receive a recommended deduction of 1 point.	Number of Months w/Late Submissions	14 Months	
	Recommende	ed Deduction	
MPR Submissions Late MPR Submissions ر_58%	-		
	Justifie	cation	
	26% or more MPRs were submitted late		
TOTAL RECOMMENDED DE	DUCTION		
-1			

San Diego Center for Children Vital Campus Security Improvements NCIP FY-2015 Performance Report

OBJECTIVE

FISCAL		
DISALLOWANCE (TWO PARTS - FREQUENCY OF DISALLOW	ANCE25 & TOTAL DISALL	DWANCE25)
Frequency Of Disallowa	nce (.25)	
Description	Project Duration	18 Months
Measures the total number of disallowances that has occurred during the duration of the project. If an agency has accumulated a total that is <i>greater than or equal to 50%</i> , the agency shall receive a recommended deduction of .25 points.	Frequency Of Disallowances	0 Months
Frequency Of Disallowance	Recommended Deduction	
Number Of Disallowances	0 Justification	
0%	Justino	ation
	Frequency of disallowances during the course of the project is less than 50%	
Total Disallowance ((.25)	
Description Measures the total balance of disallowances that has accumulated	Budget Awarded	\$107,500.00
during the duration of the project. If an agency has accumulated a disallowance amount that is <i>greater than or equal to 10%</i> of the the total budget, the agency shall receive a recommended deduction of .25 points.	Total Disallowances	\$0.00
	Recommende	ed Deduction
Disallowance Balance	0	
	Justific	ation
Total Disallowance 0%	Disallowance balance is less than 10% of the total budget.	
BALANCE (.50)		
Description Measures the remaining balance of the awarded budget. If the	Budget Awarded	\$107,500.00
remaining balance is <i>greater than or equal to 10%</i> of the the total budget, the agency shall receive a recommended deduction of .50 points.	Remaining Total	\$0.00
	Recommende	ed Deduction
Remaining Balance	0	
	Justification	
0.00% 0% 20% 40% 60% 80% 100%	Remaining balance is less th	an 10% of the total budget.

PROGRAMMATIC		
NUMERIC GOALS (MAX DEDUCT	TION - 1 POINT)	
Description Measures the agency's goal outcome. If the agency completes at <i>least</i> 80% of their goals, 0 points shall be recommended for deducation. If	San Diego Center for 1730 Children's Goals	
<i>between</i> 51%-71% of their goals, .50 points shall be recommended for deducation. If <i>50% or less</i> of goals are completed, 1 full point shall be recommended for deduction.	Served	1730
	Recommended Deduction	
Clients Served	0	
	Justific	ation
100% 0% 20% 40% 60% 80% 100% 120%	Agency completed at lea	ast 80% of their goals.
ADMINISTRATIV	E	
MPR SUBMISSIONS (MAX DEDUC	CTION -1 POINT)	
Description	Project Duration	19 Months
Measures the agency's ability to submit MPR documents on time. If the agency submits <i>26% or more</i> MPRs late, they shall receive a recommended deduction of 1 point.	Number of Months w/Late Submissions	13 Months
	Recommende	d Deduction
MPR Submissions	-1	
Late MPR Submissions	Justific	ation
72%	26% or more MPRs were submitted late	
TOTAL RECOMMENDED DI	DUCTION	
-1		

San Diego Food Bank Corporation Warehouse Capacity Building NCIP FY-2015 Performance Report

OBJECTIVE

FISCAL		
DISALLOWANCE (TWO PARTS - FREQUENCY OF DISALLOW	ANCE25 & TOTAL DISALLO	DWANCE25)
Frequency Of Disallowa	nce (.25)	
Description Measures the total number of disallowances that has occurred during the duration of the project. If an agency has accumulated a total that is greater than or equal to 50%, the agency shall receive a recommended deduction of .25 points.	Project Duration Frequency Of Disallowances	19 Months O Months
·	Recommende	d Deduction
Frequency Of Disallowance	0	
Disallowances 0%	Justific	ation
	Frequency of disallowances during the course of th project is less than 50%	
Total Disallowance	(.25)	
Description Measures the total balance of disallowances that has accumulated	Budget Awarded	\$1,000,000.00
during the duration of the project. If an agency has accumulated a disallowance amount that is <i>greater than or equal to 10%</i> of the the total budget, the agency shall receive a recommended deduction of .25 points.	Total Disallowances	\$0.00
•	Recommende	d Deduction
Disallowance Balance	0 Justification Disallowance balance is less than 10% of the tota budget.	
Total Disallowance 0%		
BALANCE (.50)	•	
Description Measures the remaining balance of the awarded budget. If the	Budget Awarded	\$1,000,000.00
remaining balance is <i>greater than or equal to 10%</i> of the the total budget, the agency shall receive a recommended deduction of .50 points.	Remaining Total	\$0.00
_ <u>-</u> .	Recommende	ed Deduction
Remaining Balance	0	
	Justification	
0.00% 0% 20% 40% 60% 80% 100%	Remaining balance is less th	an 10% of the total budge

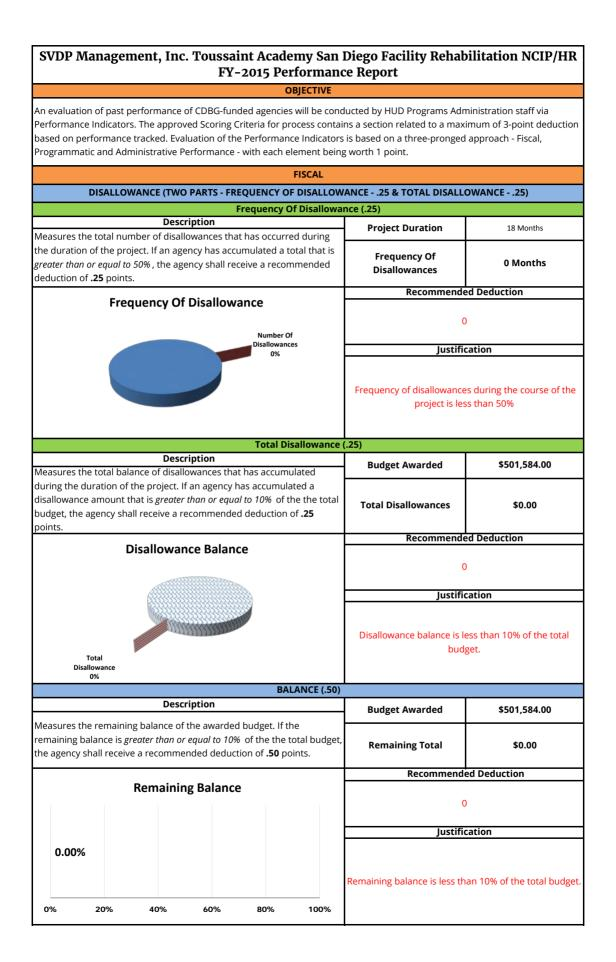
PROGRAMMATIC			
NUMERIC GOALS (MAX DEDUCTION - 1 POINT)			
Description Measures the agency's goal outcome. If the agency completes at <i>least</i> 80% of their goals, 0 points shall be recommended for deducation. If	San Diego Food Bank Corporation's Goals	342000	
<i>between</i> 51%-71% of their goals, .50 points shall be recommended for deducation. If <i>50% or less</i> of goals are completed 1 full point shall be recommended for deduction.	Served	401555	
	Recommended Deduction		
Clients Served	C)	
	Justific	cation	
0% 20% 40% 60% 80% 100% 120% 140%	Agency completed at le	ast 80% of their goals.	
ADMINISTRATIVE			
MPR SUBMISSIONS (MAX DEDU	CTION -1 POINT)		
Description	Project Duration	19 Months	
Measures the agency's ability to submit MPR documents on time. If the agency submits <i>26% or more</i> MPRs late, they shall receive a recommended deduction of 1 point.	Number of Months w/Late Submissions	8 Months	
	Recommende	ed Deduction	
MPR Submissions	-	1	
	Justific	cation	
Late MPR Submissions 42%	26% or more MPRs v	were submitted late	
TOTAL RECOMMENDED D	EDUCTION		
-1			

St. Paul's Senior Homes and Services McColl Health Center HVAC & Roof Replacement NCIP FY-2015 Performance Report

OBJECTIVE

FISCAL		
DISALLOWANCE (TWO PARTS - FREQUENCY OF DISALLOW	ANCE25 & TOTAL DISALL	DWANCE25)
Frequency Of Disallowa	nce (.25)	
Description	Project Duration	18 Months
Measures the total number of disallowances that has occurred during the duration of the project. If an agency has accumulated a total that is <i>greater than or equal to 50%</i> , the agency shall receive a recommended deduction of .25 points.	Frequency Of Disallowances	2 Months
Frequency Of Disallowance	Recommende	ed Deduction
Number Of Disallowances	0	
	Justific	cation
	Frequency of disallowance project is les	
Total Disallowance	(.25)	
Description Measures the total balance of disallowances that has accumulated	Budget Awarded	\$573,834.00
during the duration of the project. If an agency has accumulated a disallowance amount that is <i>greater than or equal to 10%</i> of the the total budget, the agency shall receive a recommended deduction of .25 points.	Total Disallowances	\$2,212.50
	Recommende	ed Deduction
Disallowance Balance	0	
	Justific	cation
Total Disallowance 0%	Disallowance balance is less than 10% of the total budget.	
BALANCE (.50)	- -	
Description	Budget Awarded	\$573,834.00
Measures the remaining balance of the awarded budget. If the remaining balance is <i>greater than or equal to 10%</i> of the the total budget, the agency shall receive a recommended deduction of .50 points.	Remaining Total	\$0.00
	Recommende	ed Deduction
Remaining Balance	0	
	Justification	
0.00% 0% 20% 40% 60% 80% 100%	Remaining balance is less th	an 10% of the total budget.

PROGRAMMATIC			
NUMERIC GOALS (MAX DEDUCTION - 1 POINT)			
Description Measures the agency's goal outcome. If the agency completes at <i>least</i> 80% of their goals, 0 points shall be recommended for deducation. If	St. Paul's Senior Homes and Services's Goals	91	
<i>between</i> 51%-71% of their goals, .50 points shall be recommended for deducation. If 50% or less of goals are completed, 1 full point shall be recommended for deduction.	Served	91	
	Recommende	d Deduction	
Clients Served	0		
	Justific	ation	
0% 20% 40% 60% 80% 100% 120%	Agency completed at le	ast 80% of their goals.	
ADMINISTRATIVE			
MPR SUBMISSIONS (MAX DEDU	CTION -1 POINT)		
Description	Project Duration	19 Months	
Measures the agency's ability to submit MPR documents on time. If the agency submits <i>26% or more</i> MPRs late, they shall receive a recommended deduction of 1 point.	Number of Months w/Late Submissions	5 Months	
	Recommende	d Deduction	
MPR Submissions	-1		
	Justific	ation	
Late MPR Submissions 29%	26% or more MPRs were submitted late		
TOTAL RECOMMENDED D	EDUCTION		
-1			



PROGRAMMATIC			
NUMERIC GOALS (MAX DEDUCTION - 1 POINT)			
Description Measures the agency's goal outcome. If the agency completes at <i>least</i> 80% of their goals, 0 points shall be recommended for deducation. If	SVDP Management, Inc.'s Goals	28	
<i>between 51%-71%</i> of their goals, .50 points shall be recommended for deducation. If <i>50% or less</i> of goals are completed, 1 full point shall be recommended for deduction.	Served	28	
	Recommende	d Deduction	
Clients Served	0		
100%	Justific	ation	
0% 20% 40% 60% 80% 100% 120%	Agency completed at lea	ast 80% of their goals.	
ADMINISTRATIVE			
MPR SUBMISSIONS (MAX DEDU	CTION -1 POINT)		
Description	Project Duration	19 Months	
Measures the agency's ability to submit MPR documents on time. If the agency submits <i>26% or more</i> MPRs late, they shall receive a recommended deduction of 1 point.	Number of Months w/Late Submissions	6 Months	
	Recommende	d Deduction	
MPR Submissions	-1		
	Justification		
Late MPR Submissions 33%	26% or more MPRs were submitted late		
TOTAL RECOMMENDED D	EDUCTION		
-1			

SVDP Management, Inc. Villa Harvey Mandel Rehabilitation Project NCIP FY-2015 Performance Report

OBJECTIVE

FISCAL		
DISALLOWANCE (TWO PARTS - FREQUENCY OF DISALLOW	ANCE25 & TOTAL DISALLO	DWANCE25)
Frequency Of Disallowa	nce (.25)	
Description Measures the total number of disallowances that has occurred during the duration of the project. If an agency has accumulated a total that is	Project Duration	18 Months
greater than or equal to 50%, the agency shall receive a recommended deduction of .25 points.	Frequency Of Disallowances	0 Months
Frequency Of Disallowance	Recommended Deduction	
Number Of Disallowances	0	
0%	Justific	ation
	Frequency of disallowances during the course of the project is less than 50%	
Total Disallowance ((.25)	
Description Measures the total balance of disallowances that has accumulated	Budget Awarded	\$171,090.00
during the duration of the project. If an agency has accumulated a disallowance amount that is <i>greater than or equal to 10%</i> of the the total budget, the agency shall receive a recommended deduction of .25 points.	Total Disallowances	\$0.00
	Recommende	d Deduction
Disallowance Balance	0 Justification Disallowance balance is less than 10% of the total budget.	
Total Disallowance 0%		
BALANCE (.50)		
Description	Budget Awarded	\$171,090.00
Measures the remaining balance of the awarded budget. If the remaining balance is <i>greater than or equal to 10%</i> of the the total budget, the agency shall receive a recommended deduction of .50 points.	Remaining Total	\$0.00
	Recommende	ed Deduction
Remaining Balance	0	
	Justification	
0.00%	Remaining balance is less th	an 10% of the total budget.
0% 20% 40% 60% 80% 100%		

PROGRAMMATIC							
NUMERIC GOALS (MAX DEDUCTION - 1 POINT)							
Description Measures the agency's goal outcome. If the agency completes at <i>least</i> 80% of their goals, 0 points shall be recommended for deducation. If	SVDP Management, Inc.'s Goals	89					
<i>between 51%-71%</i> of their goals, .50 points shall be recommended for deducation. If <i>50% or less</i> of goals are completed, 1 full point shall be recommended for deduction.	Served	89					
	Recommended Deduction						
Clients Served	0						
	Justification						
0% 20% 40% 60% 80% 100% 120%	Agency completed at lea	ist 80% of their goals.					
ADMINISTRATIV	E						
MPR SUBMISSIONS (MAX DEDU	CTION -1 POINT)						
Description	Project Duration	19 Months					
Measures the agency's ability to submit MPR documents on time. If the agency submits <i>26% or more</i> MPRs late, they shall receive a recommended deduction of 1 point.	Number of Months w/Late Submissions	5 Months					
	Recommended	d Deduction					
MPR Submissions	-1						
	Justification						
Late MPR Submissions 28%	26% or more MPRs were submitted late						
TOTAL RECOMMENDED D	EDUCTION						
-1							

Urban Corps of San Diego County Urban Corps Facility Improvements NCIP FY-2015 Performance Report

OBJECTIVE

FISCAL						
DISALLOWANCE (TWO PARTS - FREQUENCY OF DISALLOW	ANCE25 & TOTAL DISALLO	DWANCE25)				
Frequency Of Disallowance (.25)						
Description	Project Duration	18 Months				
Measures the total number of disallowances that has occurred during the duration of the project. If an agency has accumulated a total that is <i>greater than or equal to 50%</i> , the agency shall receive a recommended deduction of .25 points.	Frequency Of Disallowances	0 Months				
Frequency Of Disallowance	Recommended Deduction					
Number Of Disallowances	0					
0%	Justific	ation				
	Frequency of disallowances during the course of the project is less than 50%					
Total Disallowance ((.25)					
Description Measures the total balance of disallowances that has accumulated	Budget Awarded	\$499,851.00				
during the duration of the project. If an agency has accumulated a disallowance amount that is <i>greater than or equal to 10%</i> of the the total budget, the agency shall receive a recommended deduction of .25 points.	Total Disallowances	\$0.00				
	Recommende	d Deduction				
Disallowance Balance	0					
	Justification					
Total Disallowance 0%	Disallowance balance is less than 10% of the total budget.					
BALANCE (.50)						
Description Measures the remaining balance of the awarded budget. If the	Budget Awarded	\$499,851.00				
remaining balance is <i>greater than or equal to 10%</i> of the the total budget, the agency shall receive a recommended deduction of .50 points.	Remaining Total	\$0.00				
	Recommende	ed Deduction				
Remaining Balance	0					
	Justification					
0.00% 0% 20% 40% 60% 80% 100%	Remaining balance is less th	an 10% of the total budget.				

		PR	OGRAMMATIC			
		NUMERIC GOALS	(MAX DEDUCT	TION - 1 POINT)		
Description Measures the agency's goal outcome. If the agency completes at <i>least</i> 80% of their goals, 0 points shall be recommended for deducation. If <i>between</i> 51%-71% of their goals, .50 points shall be recommended for deducation. If 50% or <i>less</i> of goals are completed, 1 full point shall be recommended for deduction.		Urban Corps of San Diego County's Goals	100			
		Served	139			
				Recommended Deduction		
Clients Served			0			
			1200/	Justification		
0%	50%	100%	139% 150%	Agency completed at lea	ast 80% of their goals.	
			MINISTRATIV			
		MPR SUBMISSION	S (MAX DEDU	CTION -1 POINT)		
	Descr	iption		Project Duration	20 Months	
Measures the agency's ability to submit MPR documents on time. If the agency submits <i>26% or more</i> MPRs late, they shall receive a recommended deduction of 1 point.		Number of Months w/Late Submissions	5 Months			
				Recommended Deduction		
MPR Submissions		0				
		Justifica	ation			
		25% or less of MPRs were submitted late				
		TOTAL RECO	MMENDED DI	DUCTION		
			0			