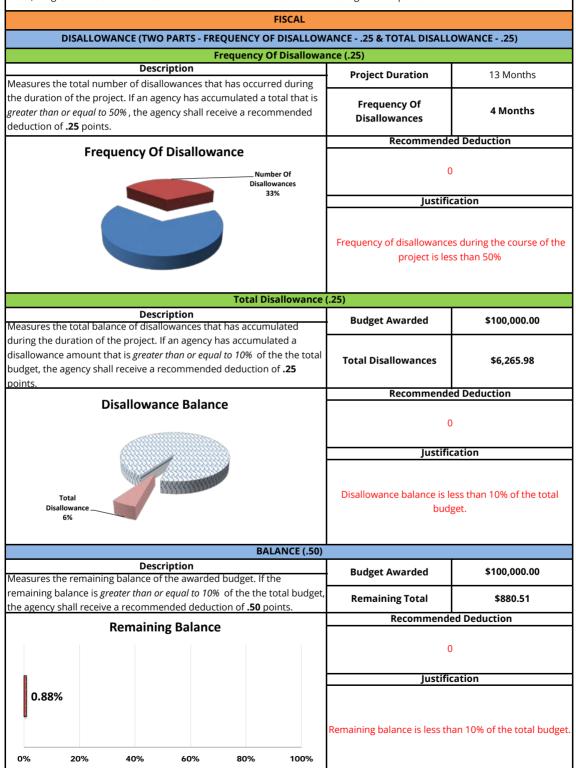
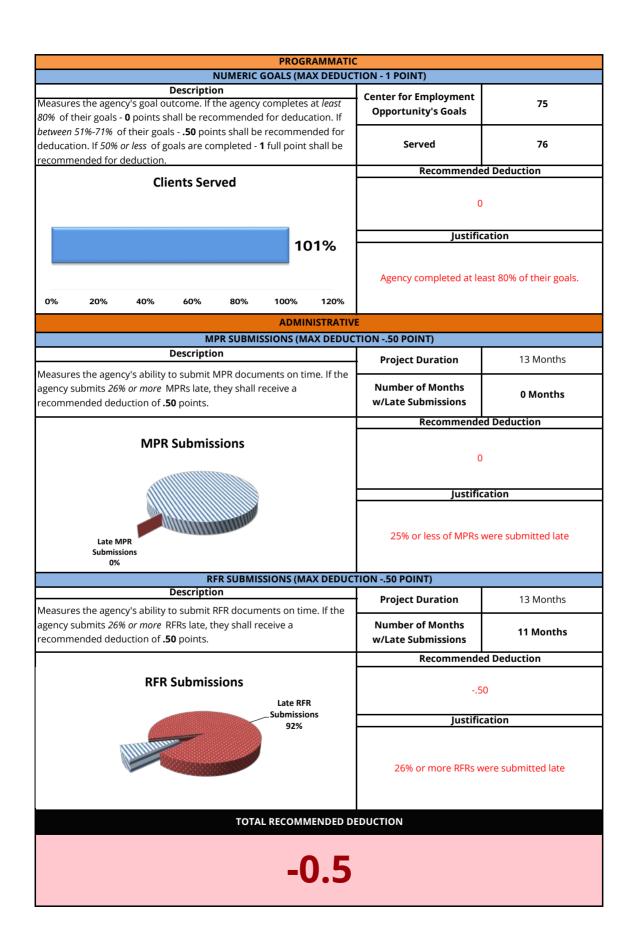
Center for Employment Opportunity Employment Reentry Parolees/Probationers PS FY-2016 Performance Report

OBIECTIVE

An evaluation of past performance of CDBG-funded agencies will be conducted by HUD Programs Administration staff via Performance Indicators. The approved Scoring Criteria for process contains a section related to a maximum of 3-point deduction based on performance tracked. Evaluation of the Performance Indicators is based on a three-pronged approach - Fiscal, Programmatic and Administrative Performance - with each element being worth 1 point.

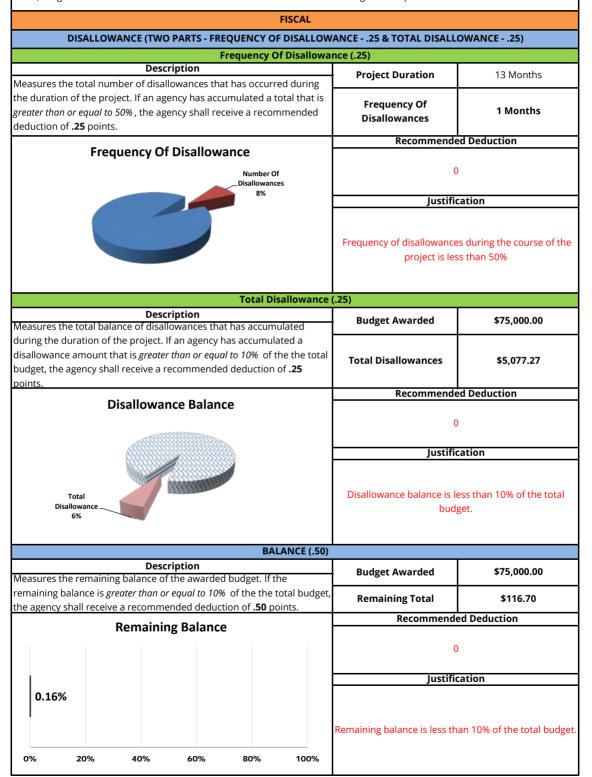


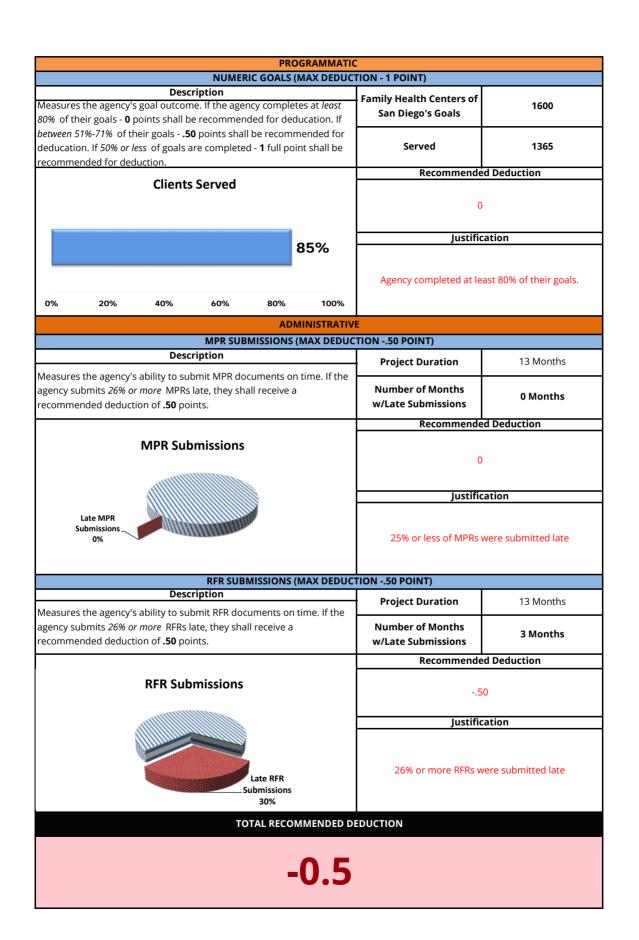


Family Health Centers of San Diego Safe Point San Diego PS FY-2016 Performance Report

OBIECTIVE

An evaluation of past performance of CDBG-funded agencies will be conducted by HUD Programs Administration staff via Performance Indicators. The approved Scoring Criteria for process contains a section related to a maximum of 3-point deduction based on performance tracked. Evaluation of the Performance Indicators is based on a three-pronged approach - Fiscal, Programmatic and Administrative Performance - with each element being worth 1 point.





The Angel's Depot Senior Emergency Meal Boxes PS FY-2016 Performance Report

OBIECTIVE

An evaluation of past performance of CDBG-funded agencies will be conducted by HUD Programs Administration staff via Performance Indicators. The approved Scoring Criteria for process contains a section related to a maximum of 3-point deduction based on performance tracked. Evaluation of the Performance Indicators is based on a three-pronged approach - Fiscal, Programmatic and Administrative Performance - with each element being worth 1 point.

FISCAL DISALLOWANCE (TWO PARTS - FREQUENCY OF DISALLOWANCE - .25 & TOTAL DISALLOWANCE - .25) Frequency Of Disallowance (.25) Description **Project Duration** 13 Months Measures the total number of disallowances that has occurred during the duration of the project. If an agency has accumulated a total that is Frequency Of 1 Months greater than or equal to 50%, the agency shall receive a recommended Disallowances deduction of .25 points. **Recommended Deduction Frequency Of Disallowance** 0 Number Of Disallowances Justification Frequency of disallowances during the course of the project is less than 50% Total Disallowance (.25) Description \$120,000.00 **Budget Awarded** Measures the total balance of disallowances that has accumulated during the duration of the project. If an agency has accumulated a disallowance amount that is greater than or equal to 10% of the the total **Total Disallowances** \$43.89 budget, the agency shall receive a recommended deduction of .25 points **Recommended Deduction Disallowance Balance** 0 Justification Disallowance balance is less than 10% of the total budget. Total Disallowance 0% BALANCE (.50) Description \$120,000.00 **Budget Awarded** Measures the remaining balance of the awarded budget. If the remaining balance is greater than or equal to 10% of the the total budget **Remaining Total** \$10,380.29 the agency shall receive a recommended deduction of .50 points. **Recommended Deduction Remaining Balance** 0 Justification 8.65% Remaining balance is less than 10% of the total budget. 0% 20% 40% 60% 80% 100%

