
Presentation to North Park Main Street: City Budget Overview

June 14, 2018





Independent Budget Analyst



### Office of the Independent Budget Analyst (IBA)

IBA provides clear, objective, unbiased analysis and advice to the City Council and the public regarding all legislative items bearing financial and policy impacts to the City of San Diego

- Provides support to the City Council and its Committees and information for the public
- Annually reviews and analyzes the Mayor's Proposed Budget and Five-Year Financial Forecast
- Analyzes and makes recommendations on financial reports and policy matters important to the City Council and the community

# Mayor/Council Roles and Authorities in the **Budget Process**

As the City's CEO, the Mayor is responsible for:

- Proposing a balanced budget to Council by April 15
- Providing any known changes to the budget in the May Revision, for Council consideration
- Carrying out the City's goals, policies, programs, and services reflected in the budget following adoption by Council

# Mayor/Council Roles and Authorities in the Budget Process cont'd

The Council:

- Is responsible for reviewing and approving the Proposed Budget on or before June 15
- Has the authority to change budgeted line items or services and programs proposed in the Mayor's budget, as long as the budget remains balanced
- Has final budget authority

# Mayor/Council Roles and Authorities in the Budget Process cont'd

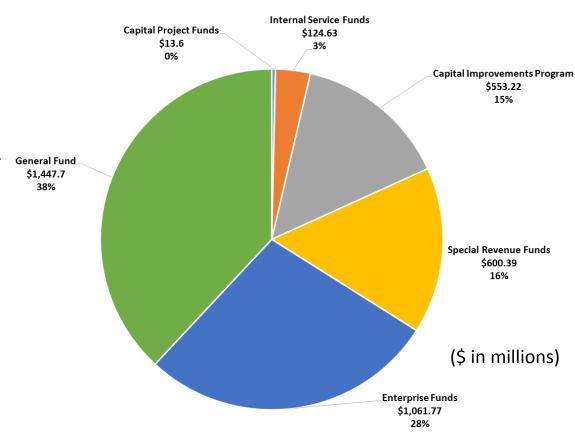
The Office of the IBA:

- Reviews and analyzes the Mayor's Proposed Budget for Council and the public
- Provides support to the City Council and its Committees throughout the process
- Develops final budget recommendations for City Council consideration

#### City Budget – General Overview

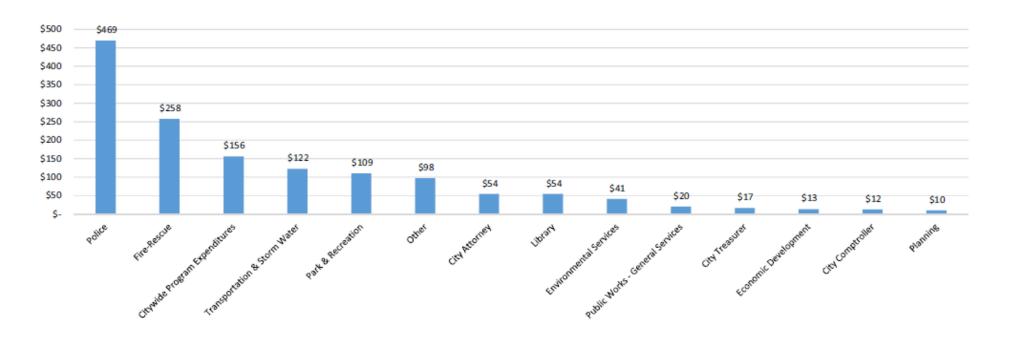
- The City's Proposed Budget for FY 2019 includes \$3.8 billion in total expenditures
  - 44% \$1.7 billion is
    expenditures in Enterprise
    Funds (ratepayers revenues; e.g.
    water and sewer) and Special
    Funds (dedicated revenue; e.g.
    utilities undergrounding)
  - 18% \$678 million is from our CIP and internal service funds.
  - 38% or \$1.4 billion is from our General Fund
- Our General Fund is supported with tax revenue, and goes to provide general City services – police, roads, parks, libraries, etc

#### FY 2019 Proposed Budget Expenditures



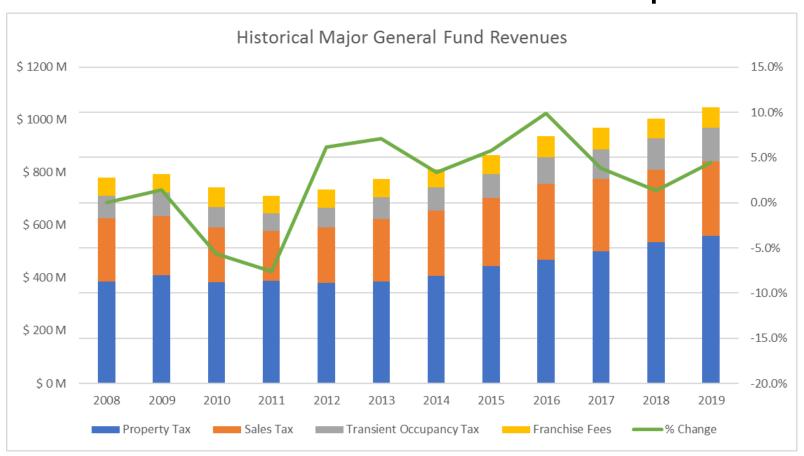
# General Fund Overview Funding by Department (FY 2018; \$ in millions)

Over half of all General Fund expenditures are in the Police and Fire-Rescue Departments



**Note:** The Other category includes: City Auditor, City Clerk, City Council, Communications, Debt Management, Department of Information Technology, Development Services, Ethics Commission, Financial Management, Human Resources, Infrastructure/Public Works, Internal Operations, Neighborhood Services, Office of Homeland Security, Office of the Assistant COO, Office of the Chief Financial Officer, Office of the Chief Operating Officer, Office of the IBA, Office of the Mayor, Performance & Analytics, Personnel, Public Utilities, Public Works - Contracting, Purchasing & Contracting, and Real Estate Assets.

## General Fund Overview Major Revenues – Historical Receipts



#### General Fund Expenditures Overview

### The FY19 Proposed Budget includes \$1.45B in proposed General Fund expenditures

- Increase of \$13.9M, or 1% over the FY18 Adopted Budget
- Total FTE positions: 7,596.24 net 68.81 additions
  - Additions (not including transfers) include 106.60 FTEs: 19.22 - Parks & Rec; 17.00 - Environmental Services; 15.00 - Police; 15.00 - Fire-Rescue; 12.00 -Transportation & Storm Water; 8.00 – City Attorney
  - Reduction of 27.85 non-hourly positions and 9.94 hourly positions

## Council Priorities in the Proposed Budget

#### Programs for the Homeless

GENERAL FUND BUDGET PRIORITIES (FIVE OR MORE COUNCILMEMBER MENTIONS)	FUNDED IN FY 2019 BUDGET	NOTES
Programs for the Homeless		
Expansion of Homeless Outreach Services	$N^1$	No increase from the General Fund (see footnote 1).
Increased Park Ranger and Library Security Services	P	Proposed Budget includes 1.00 Senior Park Ranger and \$88,000 in expenditures to manage and coordinate Park Ranger activities along the San Diego River. No funding provided for two other requests, a Downtown Park Ranger and increased Library security services of \$288,000.
Select Committee on Homelessness Funding	Y	Proposed Budget includes \$38,000 to fund existing contract through December 31, 2018.
Workforce Development Strategies for Homeless Individuals	N	Not included in Proposed Budget.
Public Restrooms Funding	Y	Includes \$898,000 to fund eight portable restrooms and security services at three locations downtown.
Continued Bridge Shelters Funding	Y	Proposed Budget includes \$2.8 million from the General Fund and \$10.0 million in Housing Commission local funds <sup>2</sup>
Resources for a Homeless Navigation Center	Y	Proposed Budget includes \$300,000 from the General Fund, \$250,000 from the Low and Moderate Income Housing Asset Fund, and \$1.0 million in CDBG funding.
Additional Psychiatric Emergency Response Team (PERT) Staffing	N	No increase included in Proposed Budget.

10

# Council Priorities in the Proposed Budget cont'd Public Safety

Police				
Enhance Police Department Recruitment and	v	\$18.5 million increased salary-related expenditures for POA		
Retention	members included in Proposed Budget.			
Fire-Rescue				
Additional Resources for the Fire-Rescue	N	No additional RAP resources in Proposed Budget.		
Department's Resource Access Program (RAP)	IN	No additional KAP resources in Proposed Budget.		
Increased Lifeguard Services Staffing	N	No additional Lifeguard positions in Proposed Budget.		

# Council Priorities in the Proposed Budget cont'd

#### Capital Projects Priorities

Capital Projects Priorities				
Park Capital Improvement Program (CIP) Projects	Y	Proposed Budget includes \$11.8 milion for park CIP projects, also \$4.7 million is anticipated in Commercial Paper funding.		
Pedestrian and Cycling Safety	Y	Proposed Budget includes \$18.6 million for projects that support Vision Zero and improve safety for all modes of transportation.		
Sidewalk Repair and Installation	Y	Proposed Budget includes \$5.0 million for repair/reconstruction and \$1.2 million for installation.		
Street Repair	Y	Proposed Budget includes \$75.9 million total for streets, of which \$46.9 million is for capital projects. <sup>3</sup>		
Streetlight Installation	Y	\$1.9 million budgeted in the CIP annual allocation.		

# Overview of the FY 2019 May Revise – General Fund

The May Revise increased General Fund expenditures to \$1.46 billion, a \$9.7 million or 0.7% increase over the Proposed Budget

Resources for May Revise Expenditures			
Use of Excess Equity	\$	8,584,180	
Department Revenue		1,259,818	
User Fee Revenue		391,667	
Major General Fund Revenue <sup>1</sup>		(527,772)	
Total Resources	\$	9,707,893	

<sup>&</sup>lt;sup>1</sup> Significant decreases include a \$1.8 million decrease in Property Tax revenue which is being allocated to the Otay Mesa Enhanced Infrastructure District and a \$1.9M decrease in Employee Offset Savings revenue (to align with fringe expenditures that support such revenue). The largest offsetting increases include an increase of \$2.6M in residual RPTTF distributions and an increase of \$465,000 in TOT revenue.



### Significant May Revise Additions

- Fire Overtime \$6.8M
- 5.00 FTE City Attorney Positions \$790,000
- Animal Services Contract \$451,000
- Police Captain for Recruitment & Onboarding \$317,000
- Community Plan Updates \$202,000
- Safe Parking Program \$103,000
- Companion Unit Fee Waiver Pilot \$300,000
- Lifeguard Academy \$238,000



# Recommended Budget Modifications - \$5.7M

#### IBA recommendations are based on multiple sources

- Our analyses of the FY 2019 Proposed Budget, FY 2019 May Revise, the FY 2018 Third Quarter Report
- Review of Councilmember budget priority memoranda submitted to our Office on May 21
  - All majority-support items were included in IBA scenario
- Feedback from the public, City staff, and City Council during the Budget Review Committee hearings

### Recommended Budget Modifications cont'd

Ongoing Operating Expenditure Items		Amount	
Tree Trimming	\$	882,000	
Library Programming		100,000	
Council Administration - 1.00 FTE Council Representative I		66,000	
Code Compliance Positions - 5.00 FTEs		400,000	
Lifeguard Division - 1.00 FTE Clerical Assistant II		53,000	
Total Ongoing Operating Expenditures	\$	1,501,000	
Ongoing Operating Resources		Amount	
Ongoing Excess Equity	\$	751,000	
Ongoing Fire Vacancy Savings (portion)		750,000	
Total Ongoing Operating Resources	\$	1,501,000	
Balance of Ongoing Operating Expenses/Resources	\$	-	

### Recommended Budget Modifications cont'd

One-time Operating Expenditure Items		Amount	
Graffiti Abatement	\$	300,000	
Library Security		288,000	
Brush Management		555,000	
Total One-Time Operating Expenditures	\$	1,143,000	
One-time Operating Resources		Amount	
One-Time RPTTF	\$	855,000	
Remaining Excess Equity		200,000	
Ongoing Fire Vacancy Savings (portion)		88,000	
Total One-Time Operating Resources	\$	1,143,000	
Balance of One-Time Operating Expenses/Resources	\$	-	

### Recommended Budget Modifications cont'd

Capital Expenditure Items		Amount	
Streetlights	\$	3,035,000	
Total Capital Expenditures	\$	3,035,000	
Capital Resources		Amount	
Remaining Land Sales	\$	2,300,000	
Infrastructure Fund		735,000	
Total Capital Resources	\$	3,035,000	
Balance of Capital Expenses/Resources	\$	-	

Grand Total of All Expenditures	\$ 5,679,000
Grand Total of All Resources	\$ 5,679,000
Final Balance of All Expenditures/Resources	\$ -

### Final FY 2019 Adopted Budget

#### City Council unanimously approved the FY 2019 Budget on June 11, 2018

- Council approved Proposed Budget, May Revise, and all IBA recommended budget modifications
- Changed \$735,000 Infrastructure Fund expenditure from streetlights to:
  - \$500,000 for the Chicano Park Community Center CIP
  - \$235,000 Mira Mesa Epicenter facility improvements