

CONSOLIDATED PLAN ADVISORY BOARD (CPAB)

#### MINUTES

#### Thursday, September 8, 2022

#### VIRTUAL CPAB MEETING

#### (<u>LINK</u>)

BOARD MEMBERS PRESENT	BOARD MEMBERS ABSENT
Yegin Chen, Council District 1	Victoria Barba, Council District 8
<ul> <li>Brenda Campbell, Council District 4</li> </ul>	• VACANT, Council District 6
<ul> <li>Peter Dennehy, Council District 9</li> </ul>	VACANT, Council District 2
Patrick Batten, Council District 5	
Rich Thesing, Council District 7	
• Eileen Gonzales, Council District 3	

STAFF PRESENT	ATTENDANCE
Angela Nazareno Clark, Program	
Manager	
Michele Marano, Community	
Development Coordinator	(Public had access to meeting via Zoom Webinar
Nadine Hassoun, Community	and YouTube link)
Development Project Manager	
Ashley Gain, Community Development	
Project Manager	

#### Call to Order

- 1. CPAB Chair Peter Dennehy called the meeting to order at 10:05 a.m. Peter Dennehy took role call; six board members were present. Quorum was achieved at the same time.
- 2. Community Development Project Manager Nadine Hassoun reviewed meeting rules including that the meeting will be streamed live.

#### **Board Member Announcements**

3. No board member announcements were made

#### Staff Announcements

- 4. Community Development Project Manager Nadine Hassoun announced that the scoring criteria ad-hoc committee meetings took place the previous week and additional dates will be set to update CDBG RFP scoring criteria.
- 5. Community Development Project Manager Nadine Hassoun announced the transition of Eileen Gonzales off the CPAB due to serving the maximum amount of time. Gonzales served as the Vice Chair for the previous two years. Staff and CPAB members thanked Gonzales for her continued service to the City.



Community Development

6. Community Development Coordinator Michele Marano introduced new Community Development Project Manager Ashley Gain.

#### **Approval of Minutes**

1. Motion to approve minutes from previous meeting by Patrick Batten, seconded by Yegin Chen. Abstention from board member Eileen Gonzales. Minutes approved, 5-0-1.

#### Non-agenda Public Comment

2. No non-agenda public comments were received.

#### **Action Items**

- 3. Selection of CPAB Vice Chair
  - a. Chair Peter Dennehy nominated Patrick Batten. Batten accepted the nomination. 5-0 with Rich Thesing unable to confirm due to technology issues.

#### 4. HOME American Rescue Plan (HOME-ARP) Allocation Plan

- a. Community Development Program Manager Angela Nazareno Clark presented the HOME-ARP allocation plan. The City of San Diego was awarded \$20 million through the U.S. Department of Housing and Urban Development (HUD) HOME Program. To receive the HOME-ARP funds, the City must develop a HOME-ARP Allocation Plan for HUD's approval. The HOME-ARP Allocation Plan includes a summary of the consultation and public participation process, needs assessment, gap analysis, planned activities and housing production/preservation goals. In addition to the HOME-ARP Allocation Plan, the City must also submit a Substantial Amendment to the FY 2022 Annual Action Plan to include the HOME-ARP Allocation Plan. The full draft allocation plan can be found <u>here</u>.
- b. The PS&LN Committee recommended forwarding Action Items 1-7 to City Council for approval to be heard on September 13<sup>th</sup>, 2022.
- c. CPAB Member Yegin Chen asked if the funds will be used as a match for City funds. In this case they will be used as a match for the Home Key program or Bridge to Home. He asked how large the Home Key program currently is in the city. Home Key is currently awaiting acceptance from the state on which programs will be funded.
- d. CPAB member Rich Thesing confirmed that this is the first time this program has been available and that it is a one-time program. Program Manager Nazareno Clark confirmed that this program a hybrid of two funding sources, the HOME program and the Emergency Solutions Grants.
- e. CPAB member Rich Thesing moved to approve sending the plan to council. Seconded by Patrick Batten. Motion was approved 6-0.

HOME-ARP Allocation Plan presentation slides are attached to the meeting minutes.

#### **Discussion Items**

- 5. Draft Fiscal Year 2022 Consolidated Annual Performance and Evaluation Report
  - a. Community Development Coordinator Michele Marano presented on draft CAPER, summarizing activities implemented through three federal entitlement grant programs: Community Development Block Grant program (CDBG), Home Investment Partnerships and Emergency Solutions Grants. The report covers July 1<sup>st</sup> 2021 to June 30<sup>th</sup> 2022. This



Community Development

is year three in the current consolidated plan cycle. The full draft CAPER can be found <u>here</u>.

b. CPAB Member Rich Thesing thanked staff for the work put into the work reflected in the CAPER presentation.

CAPER presentation slides are attached to the meeting minutes.

#### 6. Community Development Block Grant Notice of Funding Timeline

- a. Community Development Coordinator Michele Marano announced the tentative timeline for CDBG funding for 2024. Tentatively the RFQ will be released September 23<sup>rd</sup>, a virtual workshop will be held September 28<sup>th</sup>, RFQ technical assistance will be held October 3<sup>rd</sup> through October 21<sup>st</sup>, CPAB Meeting with scoring criteria on October 12<sup>th</sup>, RFQ submittal deadline on November 4<sup>th</sup> and RFQ results posted on November 28<sup>th</sup>.
- b. The tentative timeline for the RFP process will be: RFP released on November 29<sup>th</sup>, RFP technical assistance December 1<sup>st</sup>-21<sup>st</sup>, RFP mandatory virtual workshop December 7<sup>th</sup>, RFP technical assistance available January 3<sup>rd</sup>- January 6<sup>th</sup>, RFP submittal deadline January 13<sup>th</sup> and releasing RFPs to CPAB for scoring on February 1<sup>st</sup>.
- c. This timeline will be posted online at sandiego.gov/cdbg.

#### Other Items

7. No other items were discussed.

#### Adjournment

8. Patrick Batten moved to adjourn the meeting at 11:06 a.m.

Economic Development

### City of San Diego HOME-ARP Allocation Plan

Public Safety and Livable Neighborhoods Committee Item #5 September 7, 2022





### **Requested Actions**

#### PS&LN Committee recommend forwarding Actions Items #1-7 to City Council related to the following:

- City's HOME-ARP Allocation Plan
- HOME-ARP Grant Agreements with HUD
- HOME-ARP Funds
- Associated Actions



# Background

- Congress appropriated \$5 billion to HOME-ARP
- Part of American Rescue Plan
- > Administered through HUD's HOME Investment Partnership Program
- > HOME Participating Jurisdiction (PJ) awarded HOME-ARP funding
- > Allocation Plan must be submitted and approved by HUD
- Program expires September 30, 2030



## **Eligible Activities**

#### Development and Support of Affordable Housing

#### Tenant-Based Rental Assistance (TBRA)

Provision of Supportive Services Acquisition and Development of Non-Congregate Shelter Units (NCS)



## Qualifying Populations (QPs)

- Homeless and At Risk of Homelessness
- Fleeing, or Attempting to Flee, Domestic Violence, Dating Violence, Sexual Assault, Stalking, or Human Trafficking
- > **Other Populations** who meet one of the following criteria:
  - Other families requiring services or housing assistance to prevent homelessness
  - Those at greatest risk of housing instability



### **Required Elements of Allocation Plan**

**Consultation Process** 

Description of HOME-ARP QP and Assessment of Unmet Needs

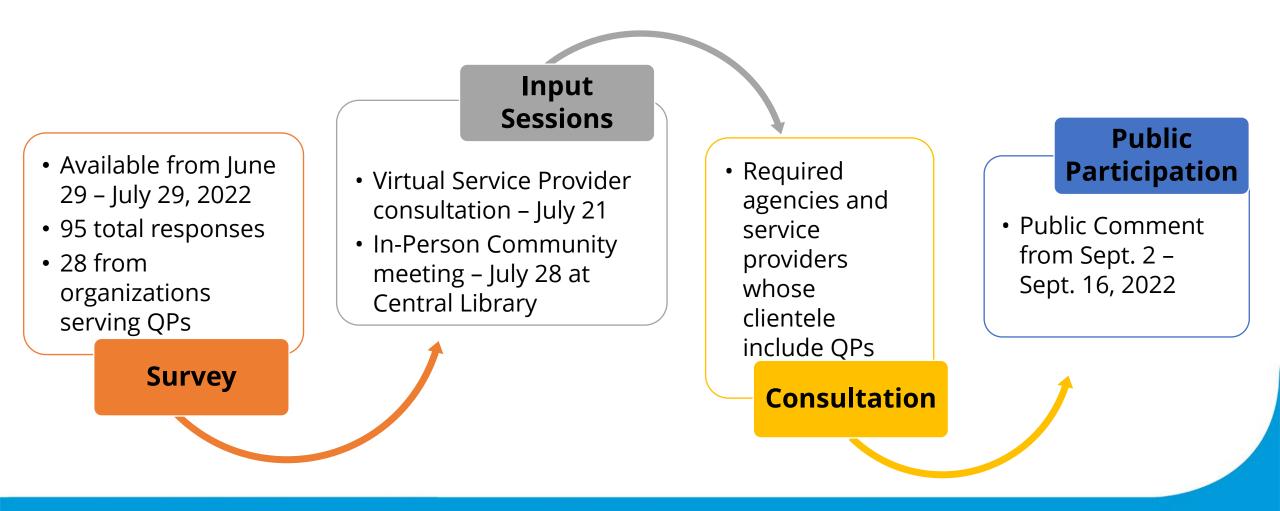
Assessment of Gaps

Planned Use of Funds and Estimate number of housing units

Description of Preferences in particular QP or segment of QP

Economic Development Department

### **Consultation Process / Public Participation**





## Needs Assessment/Gap Analysis

Homeless and At Risk of Homelessness

#### >The 2022WeAllCount Point-in-Time Count:

- Total of 2,307 individuals experiencing sheltered homelessness; and
- 2,494 individuals experiencing unsheltered homelessness.

Sheltered				Unsheltered
Emergency Shelter	Transitional Housing	Supportive Housing		Total Unsheltered
1,711	568	28	2,307	2,494

At Risk of Homelessness – approximately 51,635 renters below 30% AMI (2014-2018 CHAS Data)



### Needs Assessment/Gap Analysis Other QPs

Fleeing or Attempting to Flee Domestic Violence, Dating Violence, Sexual Assault, Stalking or Human Trafficking

 181 adult survivors of Domestic Violence (The 2022WeAllCount Point-in-Time Count)

#### > Other Populations

- Currently Housed and At Risk Of Repeat Homelessness: 586 people
- At Greatest Risk of Housing Instability < 30% AMI: 36,075 households
- At Greatest Risk of Housing Instability w/ 30 -50% AMI: 34,695 households



## Current Resources Available for QPs

- > Affordable and Permanent Supportive Rental Housing
  - 61,000 rental housing units (extremely low-income and very low-income households)
  - 6,042 Permanent Supportive Housing beds
  - 1,498 Rapid Re-Housing Beds
  - 2,482 Other Permanent Housing

#### >Tenant-Based Rental Assistance (TBRA)

- 16,339 total vouchers
- 720 affordable project-based vouchers
   Of the 720, 178 are currently online



## Current Resources Available for QPs

#### > Supportive Services

Case management, housing navigation and housing readiness

#### Congregate Shelter Units / Non-Congregate Shelters

- 3,288 congregate beds and shelter units
- One Non-Congregate shelter includes 42 units



## Identified Gaps in Resources for QPs

#### > Affordable and Permanent Supportive Rental Housing

- 1,369 units of supportive housing
- 181 for rapid re-housing rent assistance and services
- 44 for low-income housing rental assistance

#### >Tenant-Based Rental Assistance

- 130,094 applicants on the tenant-based rental assistance waiting list
- Waiting period for assistance approximately 12 years
- 73,254 applications on the project-based voucher waiting list



## Identified Gaps in Resources for QPs

#### > Supportive Services

Recuperative care, Substance use specialists, and Behavioral health services

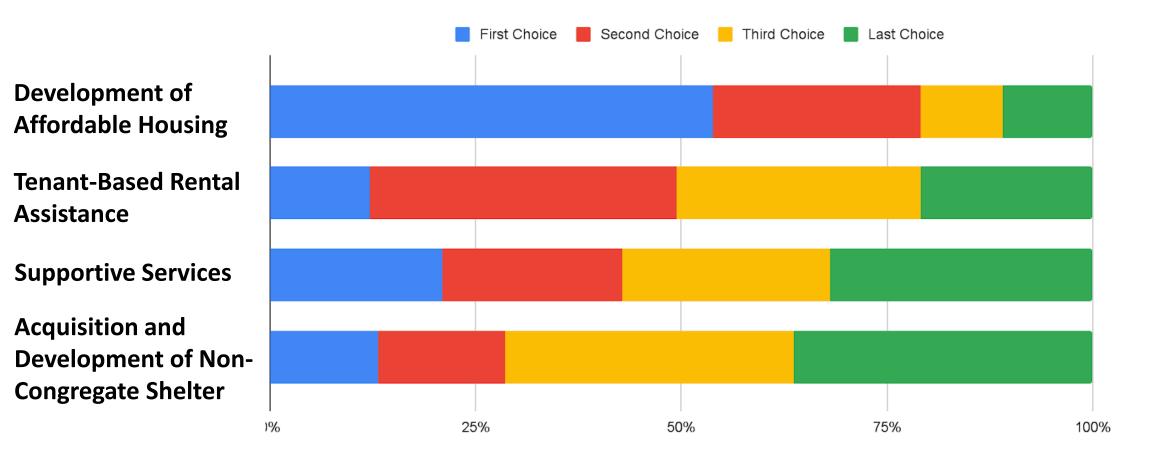
#### >Non-Congregate Shelter

• Up to 500 new crisis response shelter beds for individuals





## Summary of Consultation and Survey Feedback





## Proposed HOME-ARP Activities and Funding

Type of Eligible Activity	Funding Amount	% of the Grant	Statutory Limit
Development of Affordable Rental Housing	\$18,433,055	88%	N/A
Acquisition and Development of Non- Congregate Shelters	\$2,000,000	9.5%	N/A
Administration and Planning	\$523,924	2.5%	15%
Total HOME ARP Allocation	\$20,956,979		



### **Questions?**



Economic Development Fiscal Year 2022 Draft Consolidated Annual Performance and Evaluation Report (CAPER)

Consolidated Plan Advisory Board September 8, 2022





### FY 2022 CAPER | Introduction



FISCAL YEAR 2020 - 2024 Consolidated Plan

**JUNE 2019** 

SAN DIEGO



**Annual Action Plan** 

City Fiscal Year 2022, HUD Program Year 2021 For CDBG, HOME, and ESG Programs

May 2021

Prepared by: The City of San Diego Economic Development Department Community Development Division 1200 Third Ave., Suite 1400 MS 56D San Diego, CA 92101-4157 The City of **SAN DIEGO** 

<u>Draft</u> Consolidated Annual Performance and Evaluation Report (CAPER)

City Fiscal Year 2022, HUD Program Year 2021 For CDBG, HOME and ESG Programs

September 2022

Prepared by:

The City of San Diego Economic Development Department Community Development Division 1200 Third Ave., Suite 1400 MS S6D San Diego, CA 92101-4157

#### https://www.sandiego.gov/cdbg/general/plansreports



# **Consolidated Plan Goals**



- 1. Affordable Housing
- 2. Assist with Stable Housing (Homelessness)
- 3. Small Businesses/Local Entrepreneurs
- 4. Employment and Workforce Development
- 5. Public Facilities and Critical Infrastructure
- 6. Community Services to Promote Equity and Serve Vulnerable Populations
- 7. Nonprofit Facility Improvements for New or Increased Access




FISCAL YEAR 2020 - 2024 Consolidated Plan





## FY 2022 Partnerships

#### San Diego Housing Commission



#### **County of San Diego**







## FY 2022 Activities (to-date)

#### **Expenditures**

#### HOME 19,013 \$4,000,000 **People Served** ESG \$746,588 341 Households Served **CDBG-CV** \$1,325,619 SHOP 219 **Businesses Assisted** 6 **CDBG Nonprofit Facilities** \$31,062,319 **Public Facilities**

**Outcomes** 



# **Goal 1: Affordable Housing**

Increase and preserve affordable rental and homeowner housing to improve access to housing opportunities that reflect community needs, included, but not limited to, opportunities in close proximity to transit, employment, and community services.



**The Ivy Senior Apartments** Developed by: Wakeland



### **Goal 1: Affordable Housing**



West Park Inn Apartments Developed by: Housing Development Partners

CDBG Affordable Housing Revolving Loan Fund



**Quality Inn Apartments** Developed by: Housing Development Partners



**Benson Place** Developed by: Father Joe's Villages



## **Goal 1: Affordable Housing**

5-Year Consolidated Plan Goal	FY 2022 DRAFT Outcomes	Progress To-Date (Years 1 - 3)
Rental Units Constructed: 700 households	20 households	167 households - 24%
Rental Units Rehabilitated: 140 households	219 households	617 households - 440%
Single Family Housing Rehab: 200 households	3 households	78 households - 39%
Financial Assistance: 155 households	22 households	96 households - 62%



### Goal 2: Assist with Stable Housing (Homelessness)

Assist individuals and families to gain stable housing after experiencing homelessness or a housing crisis by providing appropriate housing and service solutions grounded in best practices.



Interim Shelter and Housing Navigation



## Goal 2: Assist with Stable Housing (Homelessness)

5-Year Consolidated Plan Goal	FY 2022 DRAFT Outcomes	Progress To-Date* (Years 1 - 3)
Rapid Rehousing: 1,000 households	77 households	313 households - 31%
Overnight Shelter: 8,000 individuals	1,124 individuals	5,240 individuals - 65%
Support Services: 10,000 individuals	5,933 individuals	22,600 individuals - 226%

\* CARES Act funds will continue to contribute to the 5-Year Goals and will be reported in subsequent CAPERs.



### **Goal 3: Small Business and Local Entrepreneurs**

Enhance the City's economic stability by investing in inclusive economic growth initiatives that develop and strengthen small businesses and support local entrepreneurs.



**Paving Great Futures** Developing Low-Income Entrepreneurs





#### **Goal 3: Small Business and Local Entrepreneurs**



**Asmara Café** Supported by Accessity



**Bumboo** Supported by Mission Edge





### **Goal 3: Small Business and Local Entrepreneurs**

5-Year Consolidated Plan Goal	FY 2021 DRAFT Outcomes	Progress To-Date (Years 1 and 2)
1,400 businesses	219 businesses	662 businesses - 47%
128 jobs	0 jobs*	53 jobs - 41%

\* Jobs created/retained with FY 2022 funds will be reported in FY 2023 CAPER and beyond.



### Goal 4: Employment and Workforce Development

Foster individual and household resilience by investing in employment and workforce development programs and improving access to job opportunities.



MAKE Better Futures International Rescue Committee



### Goal 4: Employment and Workforce Development

5-Year Consolidated	FY 2022 DRAFT	Progress To-Date
Plan Goal	Outcomes	(Years 1 - 3)
2,500 individuals	751 individuals	1,562 individuals - 62%





### **Goal 5: Public Facilities and Critical Infrastructure**

Support the development of vibrant, equitable, and adaptable neighborhoods by investing in public facilities and critical infrastructure.



**City Heights Pool** Parks & Recreation Department



#### **Goal 5:** Public Facilities and Critical Infrastructure



**City Heights Pool** Parks & Recreation Department



**City Heights Pool** Parks & Recreation Department



Before



### **Goal 5: Public Facilities and Critical Infrastructure**

5-Year Consolidated Plan Goal	FY 2022 DRAFT Outcomes	Progress To-Date* (Years 1 - 3)
<b>30 facilities</b>	1 facility	7 facilities - 23%
500,000 individuals	2,190 individuals	31,040 individuals – 6%

\* City facility and infrastructure projects can take 24 months or longer to complete. Some City facility and infrastructure projects supported with FY 2021 and FY 2022 funds will be reported in the FY 2023 CAPER and beyond.



# **Goal 6: Community Services**

Invest in community services that promote equity and serve vulnerable populations including, but not limited to, refugees and recent immigrants, previously incarcerated individuals, veterans, youth, seniors, and food insecure households.



Voices for Children CASA Educational Advocacy Program



### **Goal 6: Community Services**



Mama's Kitchen Home-Delivered Meal Service



**Union of Pan Asian Communities (UPAC)** Neighborhood Enterprise Center





## Goal 6: Community Services

5-Year Consolidated	FY 2022 DRAFT	Progress To-Date*
Plan Goal	Outcomes	(Years 1 - 3)
62,605 individuals	6,985 individuals	14,363 individuals - 23%

\*Due to the ongoing impacts of COVID-19, some services were delayed and contract terms extended. FY 2022 and CARES Act-funded projects will continue to contribute to the 5-Year Goals and outcomes will be reported in subsequent CAPERs.



# **Goal 7: Nonprofit Facilities**

Finance impactful nonprofit facility improvements to provide new or increased access to programs that serve vulnerable populations or implement sustainability measures.



**Neighborhood House** Senior Nutrition Center





## **Goal 7: Nonprofit Facilities**



San Diego LGBT Community Center Sunburst Youth Housing Program



La Maestra Wellness Supportive Services



## **Goal 7: Nonprofit Facilities**

5-Year Consolidated Plan Goal	FY 2022 DRAFT Outcomes	Progress To-Date (Years 1 - 3)
20 facilities	6 facilities	16 facilities - 80%
42,000 individuals	1,458 individuals	21,337 individuals – 51%



# **Consolidated Plan Outcomes | Challenges**

- 1. Additional CARES Act Funds -Project outcomes will be reported in the FY 2022 CAPER and beyond
- 2. FY 2022 Contract Extensions due to ongoing COVID-19 impacts
- 3. Draft FY 2022 CAPER will be updated prior to HUD submittal





### **Compliance and Administration**

Monitoring and Performance Management

#### Nonprofit Organization Capacity Building

 38 onsite visits and 57 virtual meetings for construction projects to assist with pre-bid, pre-construction, worker interviews and technical assistance

- 62 one-on-one technical assistance meetings during the annual NOFA process
- Fair Housing Hotline: 1-844-449-3500
- 1,731 fair housing inquiries received
- 175 unduplicated investigations

• 980+ program desk audits

16 remote monitoring reviews

• 38 onsite construction project visits

• 760+ fiscal desk audits

• 51 virtual workshops/training sessions; 506 attendees

#### **Fair Housing**



## Next Steps

#### **Public Comment Period**

15-day public comment period September 2 to September 16

#### **CAPER Submission Deadline**

September 28, 2022 Submitted to HUD for approval

#### Supplemental Materials Online www.sandiego.gov/CDBG/plansreports



Economic Development Fiscal Year 2022 Draft Consolidated Annual Performance and Evaluation Report (CAPER)

Consolidated Plan Advisory Board September 8, 2022

