







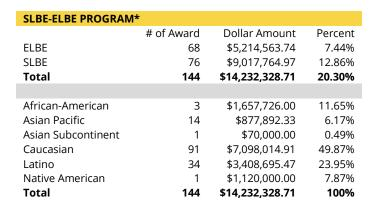
## **Equal Opportunity Contracting**



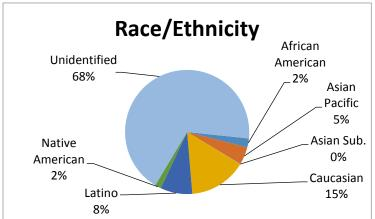
## FY 2018 - Awarded A&E Contracts

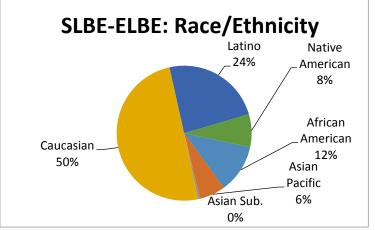
GENDER			
	# of Award	Dollar Amount	Percent
Male	131	\$18,036,474.13	25.72%
Female	61	\$4,423,257.55	6.31%
Unidentified	122	\$47,662,488.74	68%
Total	192	\$70,122,220.42	100%

CERTIFICATIONS			
	# of Award	Dollar Amount	Percent
DVBE	13	\$2,484,914.16	3.54%
ELBE (Only)	36	\$2,630,726.88	3.75%
DBE	57	\$6,933,035.32	9.89%
MBE	15	\$2,756,206.65	3.93%
SLBE (Only)	29	\$1,554,745.77	2.22%
WBE	13	\$516,929.09	0.74%
Non-Certified	152	\$53,245,662.55	75.93%
Total	315	\$70,122,220.42	100%
African-American	3	\$1,657,726.00	2.36%
Asian Pacific	19	\$3,207,243.74	4.57%
Asian Subcontinent	1	\$70,000.00	0.10%
Caucasian	118	\$10,487,975.14	14.96%
Latino	46	\$5,840,850.68	8.33%
Native American	1	\$1,120,000.00	1.60%
Unidentified	127	\$47,738,424.86	68%
Total	315	\$70,122,220.42	100%



Certification ELBE (only) **DVBE** 4% DBE 10% Not MBE Certified 4% 76% SLBE (only) 2% **WBE** 1%





<sup>\*</sup>Total award for contracts subject to the SLBE Program: \$70,122,220.42