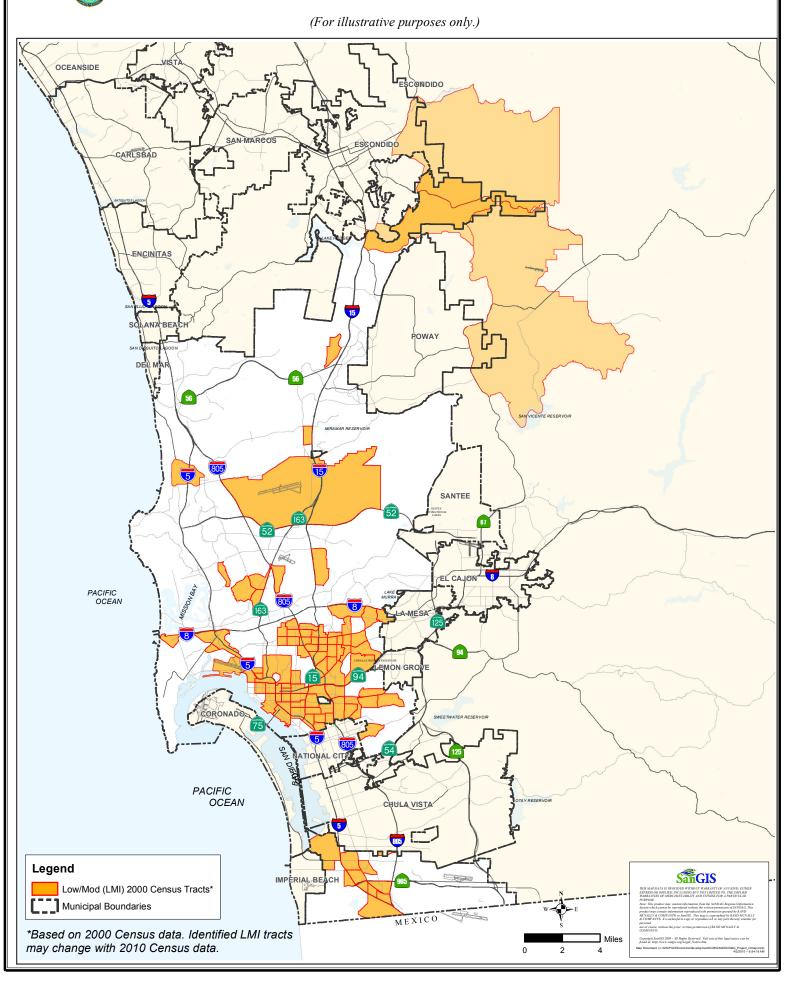
## **APPENDIX D:**

## PROJECT MAPS





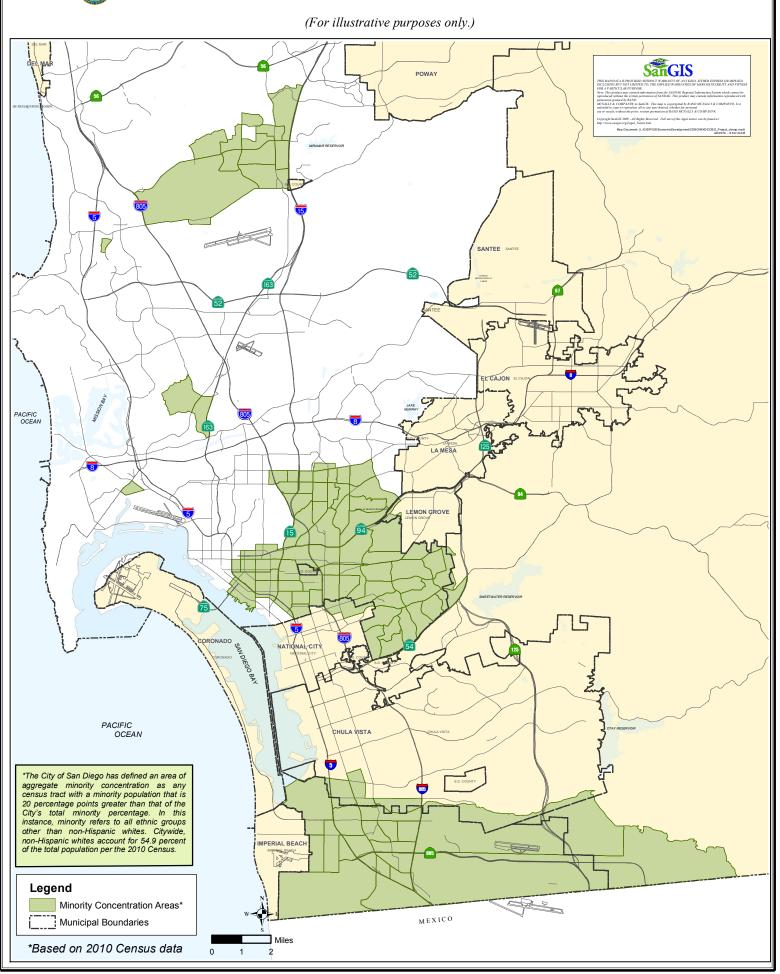
### FY 2014 Low/Moderate Income Census Tracts\* with the City of San Diego







## FY 2014 Areas of Minority Concentration\* within the City of San Diego





## CITY OF SAN DIEGO FISCAL YEAR 2014 CDBG-FUNDED PUBLIC SERVICES PROJECTS IN IMPLEMENTATION



Map#	IDIS#	Agency	Project	Street Number	Street Name	City	State	Project ZIP	Council District	Project Census Tract
1*	6515	San Diego Housing Commission	Veterans Winter Shelter	2801	Sports Arena Boulevard	San Diego	CA	92110	2	65.00
2	6548	Meals-on-Wheels Greater San Diego County, Inc.	Meals-on-Wheels Greater San Diego: Home Delivered Meals for Seniors	2254	San Diego Avenue	San Diego	CA	92101	3	65.00
3	6547	Family Health Centers of San Diego	Safe Point San Diego	N/A	Intersection of University Avenue & 30th Street	San Diego	CA	92014	3	13.00/ 14.00
4	6544	Casa Cornelia Legal Services, Inc. (dba Casa Cornelia Law Center)	Legal Services for Immigrant Victims of Domestic Violence	2760	5th Avenue	San Diego	CA	92103	3	60.00
5*	6515	San Diego Housing Commission	Cortez Hill Family Shelter	1449	9th Avenue	San Diego	CA	92101	3	56.00
6	6546	Catholic Charities	Rachel's Women's Center	759	59th Avenue	San Diego	CA	92101	3	56.00
7*	6515	San Diego Housing Commission	Connections Housing Interim Bed Program	1250	6th Avenue	San Diego	CA	92101	3	53.00
8	6549	National Family Justice Center Alliance	Safety to Self-Sufficiency	1122	Broadway	San Diego	CA	92101	3	52.00
9	6547	Family Health Centers of San Diego	Safe Point San Diego	N/A	15th Street (between F & G streets)	San Diego	CA	92101	3	52.00
10	6553	San Diego Second Chance Program	Job Readiness Training Program	6145	Imperial Avenue	San Diego	CA	92114	4	31.12
11	6552	San Diego Housing Commission	Neil Good Day Center	299	17th Street	San Diego	CA	92101	8	51.00
12	6545	Casa Familiar, Inc.	Casa Familiar Senior Services	268	Park Avenue	San Ysidro	CA	92173	3	100.13

\* Projects also partially funded by Emergency Solutions Grants (ESG) Program funds. Note that the services to be provided by the Safe Point San Diego will be offered at two locations.

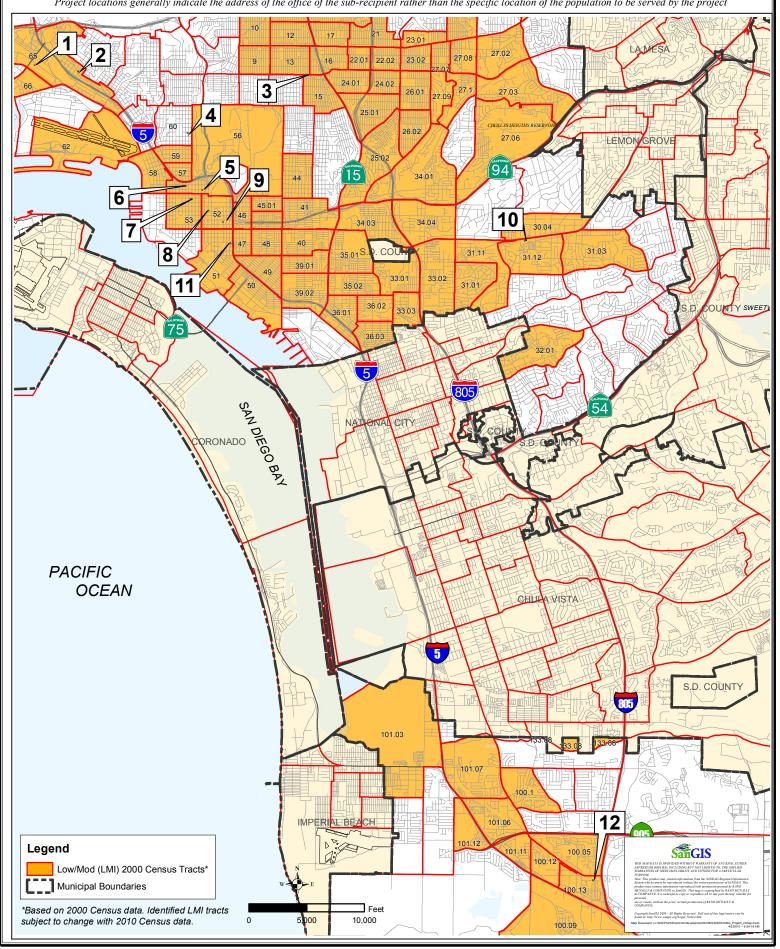




#### FY 2014 CDBG Program Locations Relative to Low/Moderate Income Census Tracts

(For illustrative purposes only.) PUBLIC SERVICES PROJECTS

Project locations generally indicate the address of the office of the sub-recipient rather than the specific location of the population to be served by the project



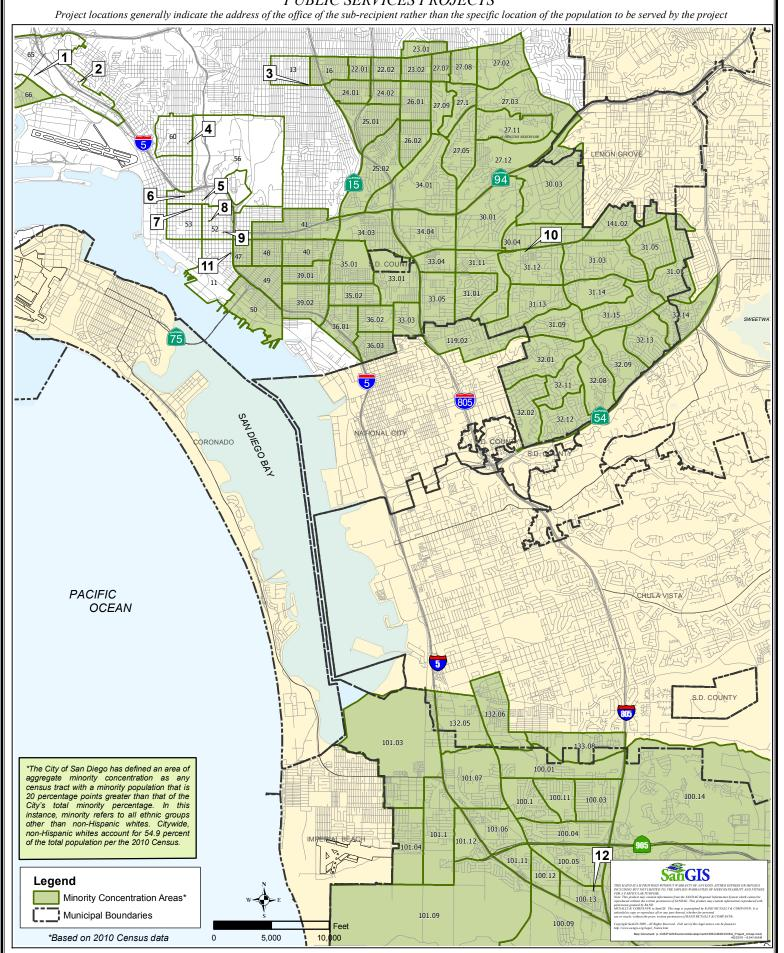




#### FY 2014 CDBG Program Locations Relative to Areas of Minority Concentration\*

(For illustrative purposes only.)

#### PUBLIC SERVICES PROJECTS





## CITY OF SAN DIEGO FISCAL YEAR 2014 CDBG-FUNDED COMMUNITY/ECONOMIC DEVELOPMENT PROJECTS IN IMPLEMENTATION



Map#	IDIS#	Agency	Project	Street Number	Street Name	City	State	Project ZIP	Council District	Project Census Tract
1	6554	City of San Diego Environmental Services Department	Lead Safety Enforcement Program	9601	Ridgehaven Court	San Diego	CA	92123	6	85.11
2	6532	Access	Access Microenterprise Development Project	2612	Daniel Avenue	San Diego	CA	92111	6	87.01
3	6542	Community HousingWorks	Homeownership Promotion	4029	43rd Street	San Diego	CA	92105	3	24.02
4	6555	Local Initiatives Support Corporation	Nonprofit Financial Capacity Building	4305	University Avenue	San Diego	CA	92105	3	24.02
5	6543	San Diego Housing Commission	Direct Homeownership Assistance	1122	Broadway, Suite #300	San Diego	CA	92101	3	52.00
6	6535	The Union of Pan Asian Communities	Multicultural ED (MED) – 2014	1031	25th Street	San Diego	CA	92102	8	45.01
7	6533	Acción San Diego	Acción San Diego's Microlending Program	404	Euclid Avenue	San Diego	CA	92114	4	33.04



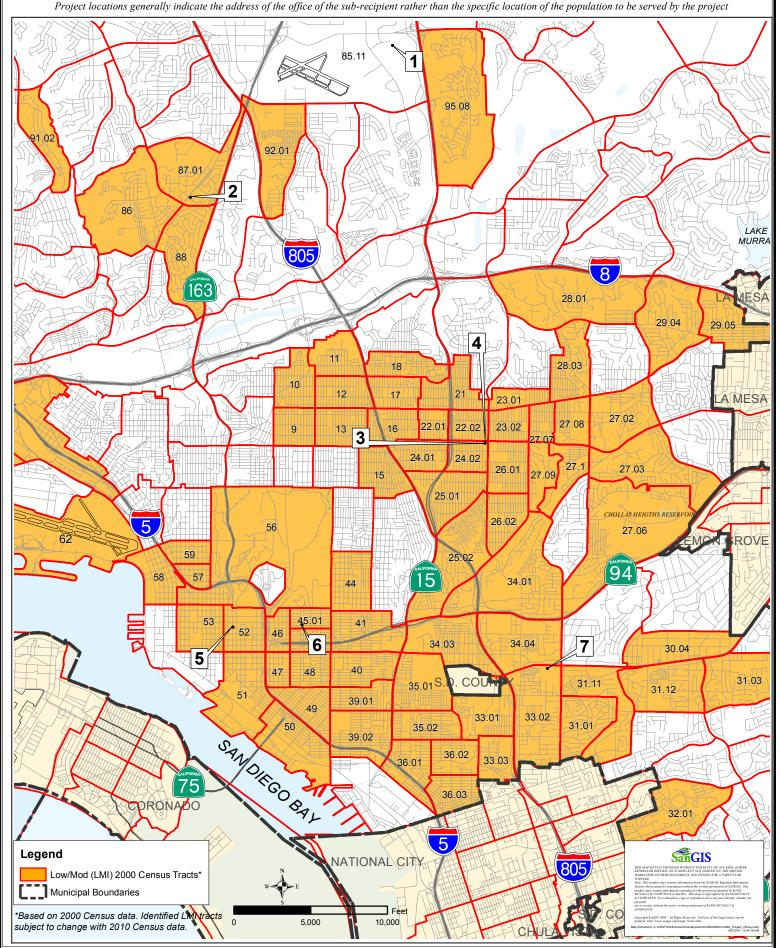


#### FY 2014 CDBG Program Locations Relative to Low/Moderate Income Census Tracts

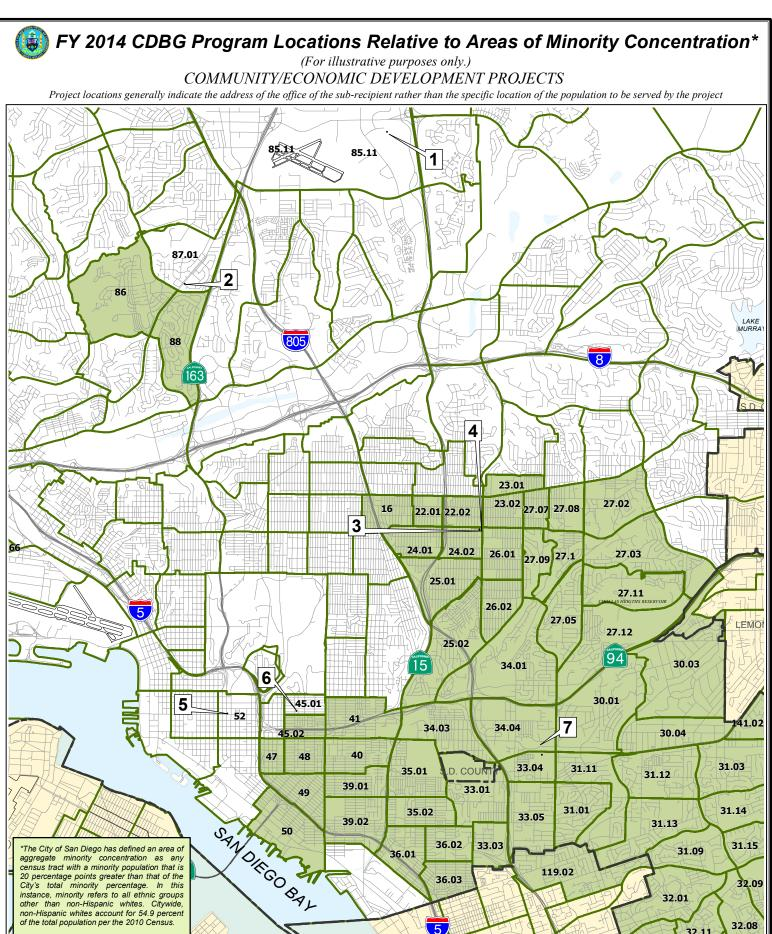
(For illustrative purposes only.)

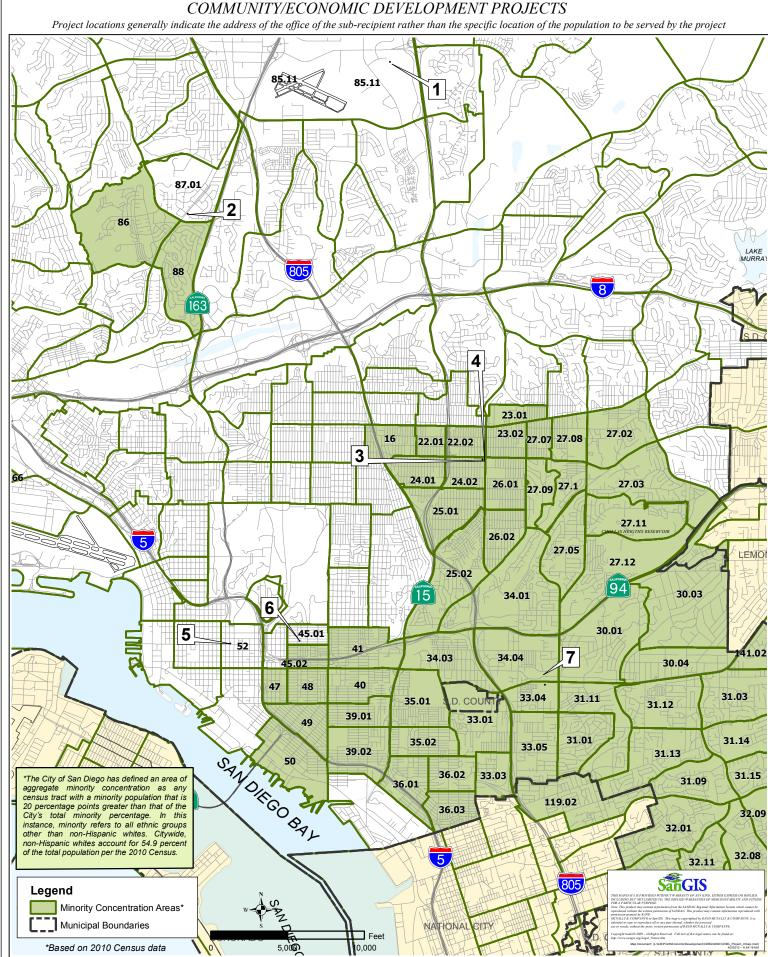
COMMUNITY/ECONOMIC DEVELOPMENT PROJECTS

Project locations generally indicate the address of the office of the sub-recipient rather than the specific location of the population to be served by the project











## CITY OF SAN DIEGO FISCAL YEAR 2014 CDBG-FUNDED CAPITAL IMPROVEMENT PROJECTS IN IMPLEMENTATION



Map#	IDIS#	Agency	Project	Street Number	Street Name	City	State	Project ZIP	Council District	Project Census Tract
1	6524	Jacobs & Cushman San Diego Food Bank	Warehouse CIP & Expansion	9850	Distribution Avenue	San Diego	CA	92121	6	83.50
2	6520	Center for Community Solutions	P.E.A.C.E (Providing Empowerment, Advocacy, Counseling, & Education)	4508	Mission Bay Drive	San Diego	CA	92109	2	78.00
3	6536	City of San Diego Environmental Services Department	Safe & Healthy Home Project FY 2014	9601	Ridgehaven Court	San Diego	CA	92123	6	85.11
4	6541	Urban Corps of San Diego County	WEER/Green Streets	3127	Jefferson Street	San Diego	CA	92110	2	65.00
5	6530	YMCA of San Diego County	New Copley-Price Family YMCA Facility in Mid-City San Diego	4300	El Cajon Boulevard	San Diego	CA	92105	9	21.00
6	6525	La Maestra Family Clinic, Inc.	La Maestra X-Ray/Radiology Expansion	4060	Fairmount Avenue	San Diego	CA	92105	9	22.02
7	6523	Family Health Centers of San Diego	Federal Tech and Training Center	5160	Federal Boulevard	San Diego	CA	92105	4	27.06
8	6531	YWCA of San Diego County	Security & Surveillance Renovation Project	1012	C Street	San Diego	CA	92101	3	52.00
9	6527	Senior Community Centers	Low-Income Senior Housing Improvement Project	525	14th Street	San Diego	CA	92101	3	51.00
10	6540	San Diego Community Housing Corporation	Hacienda Townhomes Affordable Housing	350	17th Street	San Diego	CA	92101	3	51.00
11	6528	St. Vincent de Paul Village	Joan Kroc Center Rehabilitation	1501	Imperial Avenue	San Diego	CA	92101	3	51.00
12	6529	St. Vincent de Paul Village	Paul Mirabile Center	16	15th Street	San Diego	CA	92101	3	51.00
13	6521	City of San Diego Park & Recreation Department	Villa Montezuma Preservation	1925	K Street	San Diego	CA	92102	8	47.00
14	6538	GRID Alternatives	San Diego Solar Affordable Homes Program	1827	Main Street	San Diego	CA	92113	8	50.00

## CITY OF SAN DIEGO FISCAL YEAR 2014 CDBG-FUNDED CAPITAL IMPROVEMENT PROJECTS IN IMPLEMENTATION



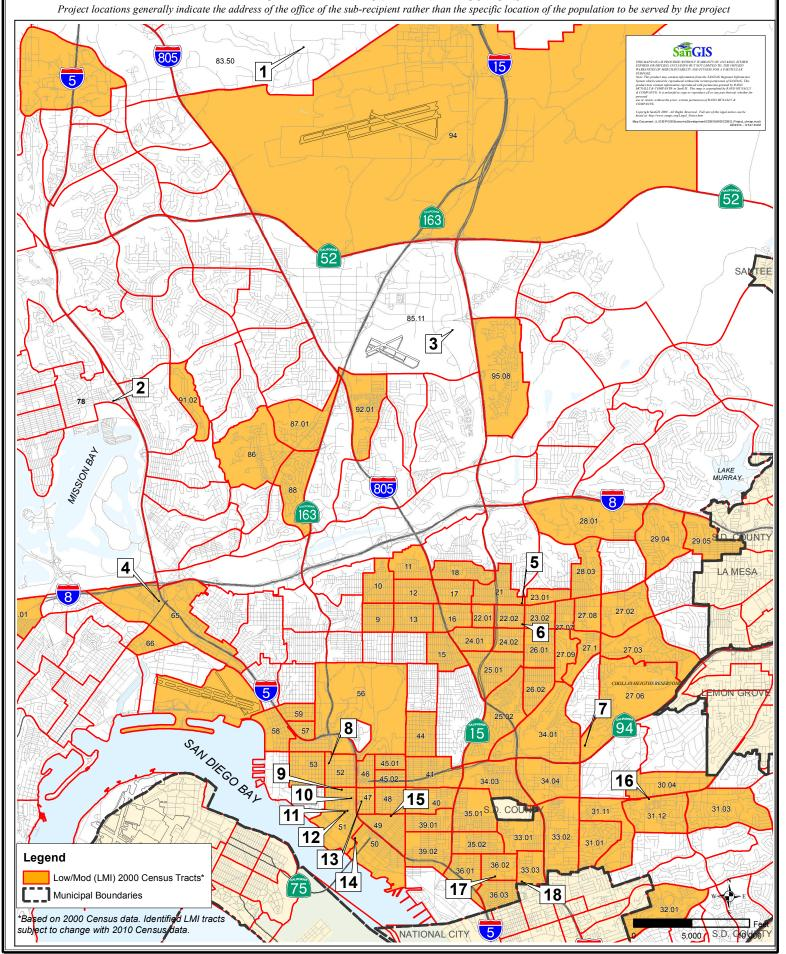
Map#	IDIS#	Agency	Project	Street Number	Street Name	City	State	Project ZIP	Council District	Project Census Tract
15	6539	Rebuilding Together San Diego (RTSD)	RTSD Roof Replacement	2013	Franklin Avenue	San Diego	CA	92113	8	49.00
16	6526	San Diego Second Chance Program	San Diego Second Chance Program Headquarters	6145	Imperial Avenue	San Diego	CA	92114	4	31.12
17	6522	Civic San Diego	Beta Street Alley	1450	40th Street	San Diego	CA	92113	9	36.02
18	6537	Community HousingWorks	Las Serenas Rehabilitation and Repair	4352	Delta Street	San Diego	CA	92113	9	33.03



#### FY 2014 CDBG Program Locations Relative to Low/Moderate Income Census Tracts

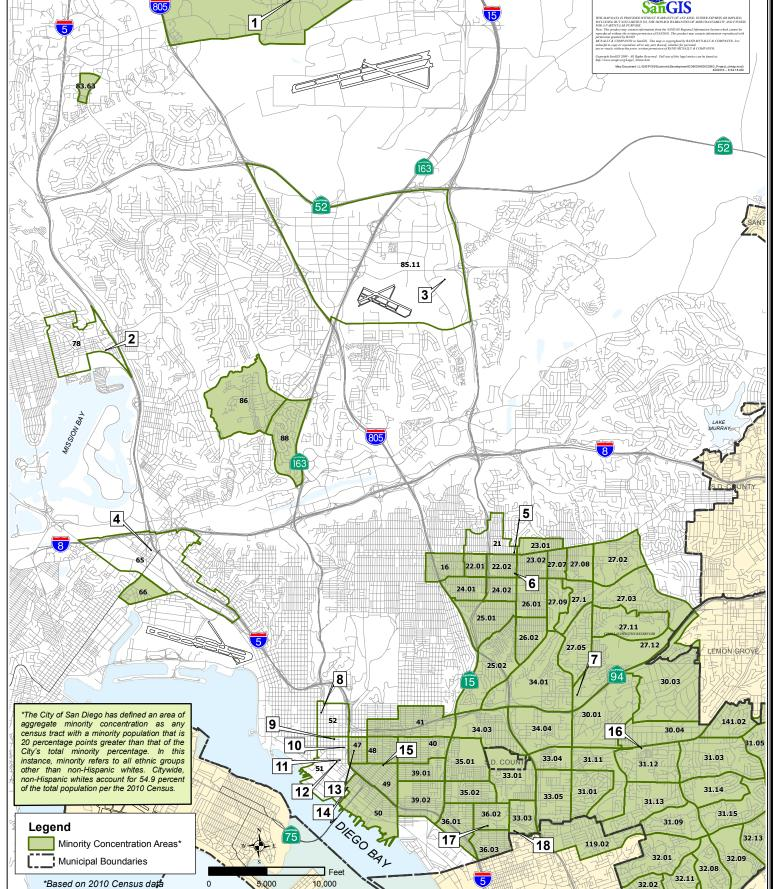
(For illustrative purposes only.)

#### CAPITAL IMPROVEMENT PROJECTS





# FY 2014 CDBG Program Locations Relative to Areas of Minority Concentration\* (For illustrative purposes only.) CAPITAL IMPROVEMENT PROJECTS Project locations generally indicate the address of the office of the sub-recipient rather than the specific location of the population to be served by the project SanGIS 15 1 3 2





## CITY OF SAN DIEGO FISCAL YEAR 2014 ESG-FUNDED PUBLIC SERVICES PROJECTS IN IMPLEMENTATION



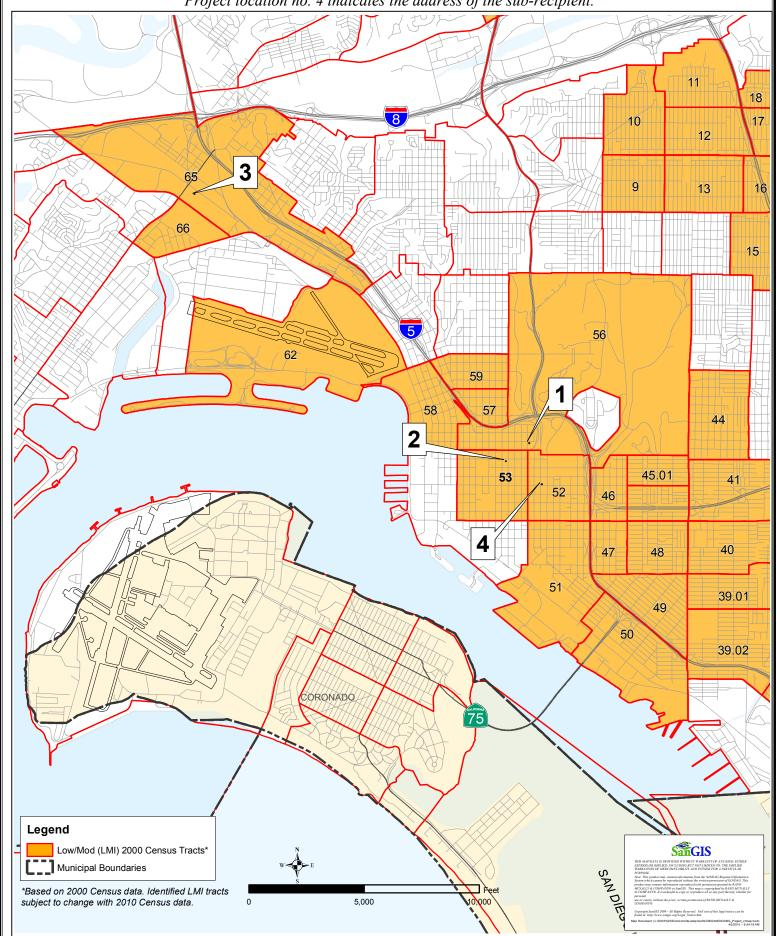
Map#	IDIS#	Agency	Project	Street Number	Street Name	City	State	Project ZIP	Council District	Project Census Tract
1*	6515	San Diego Housing Commission	Cortez Hill Family Shelter	1449	9th Avenue	San Diego	CA	92101	3	56.00
2*	6515	San Diego Housing Commission	Connections Housing Interim Bed Program	1250	6th Avenue	San Diego	CA	92101	3	53.00
3*	6515	San Diego Housing Commission	Veterans Winter Shelter	2801	Sports Arena Boulevard	San Diego	CA	92110	2	65.00
4	6516	San Diego Housing Commission	Rapid Re-Housing & Security Deposit Assistance Program	1122	Broadway	San Diego	CA	92101	3	52.00

\* Project also partially funded by CDBG Program funds.

Note that for projects 1–3, the project address shown indicates the location of the shelters and sites where services are provided. The location shown for project 4 indicates the address of the sub-recipient.

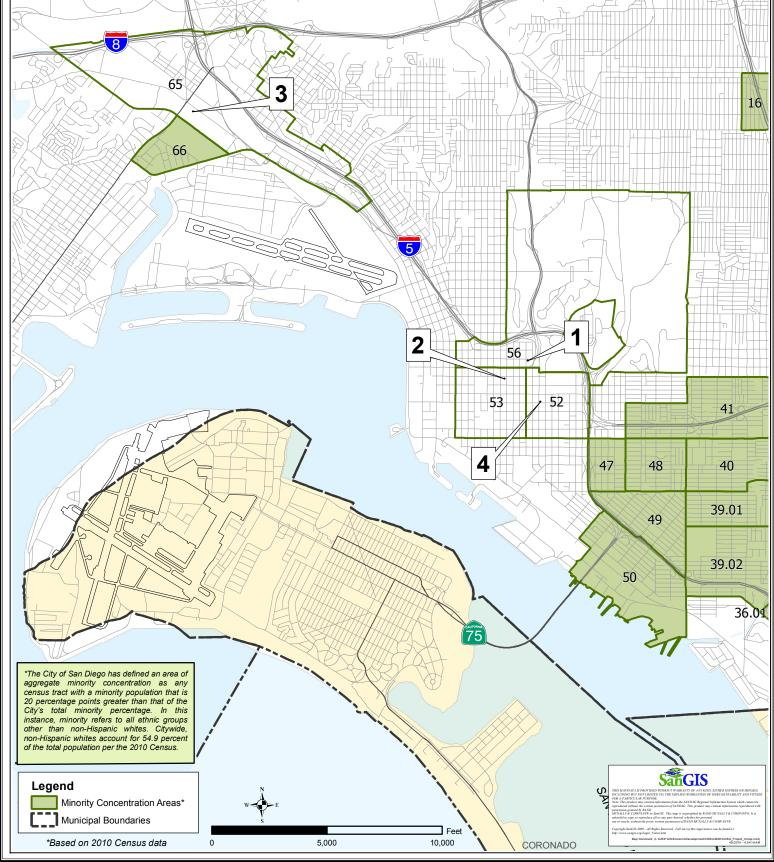


# FY 2014 ESG PROGRAM LOCATIONS RELATIVE TO LMI CENSUS TRACTS (For illustrative purposes only.) Project locations 1 - 3 indicate the location of the shelters. Project location no. 4 indicates the address of the sub-recipient.





# FY 2014 ESG Program Locations Relative to Areas of Minority Concentration\* (For illustrative purposes only.) Project locations 1 - 3 indicate the location of the shelters. Project location no. 4 indicates the address of the sub-recipient.





## CITY OF SAN DIEGO FISCAL YEAR 2014 HOPWA-FUNDED COUNTYWIDE PROJECTS IN IMPLEMENTATION



Map#	IDIS#	Agency	Project	Street Number	Street Name	City	State	Project ZIP	Council District	Project Census Tract
1	6507	Being Alive	Helping Hands Moving Services	4070	Centre Street	San Diego	CA	92103	3	6.00
4	6500	County of San Diego Housing and Community Development	Tenant-Based Rental Assistance Program	3989	Ruffin Road	San Diego	CA	92123	6	85.11
8	6497	Townspeople	Emergency Housing	4080	Centre Street	San Diego	CA	92103	3	6.00
9	6509	Mama's Kitchen, Inc.	HOPWA Nutrition Project (HNP)	3960	Home Avenue	San Diego	CA	92105	3	25.02



#### FY 2014 HOPWA PROGRAM PROJECT SITES COUNTYWIDE-IMPLEMENTED PROJECTS (Supportive Services; Tenant-Based Rental Assistance; Emergency Housing; Short-Term Rent, Mortgage, and Utility Assistance) (Agency Administration Addresses Utilized) SanGIS 86.11 95.08 92.01 87.01 805 88 163 28.01 29.04 11 28.03 18 10 12 17 23.01 27.02 27.08 6 22.01 23.02 22.02 9 16 13 8 24.01 24.02 27.1 26.01 27.03 15 27.09 25.01 26.02 5. 56 27.06 LEMON GRO 59 25.02 57 58 34.01 44 45.01 53 41 52 46 34.03 34.04 30.04 Legend

40

39.01

35.01

35.02

S.D. COUNTY

33.0

31.11

5,0801.01

31.12

Feet

10,000

47

50

48

49

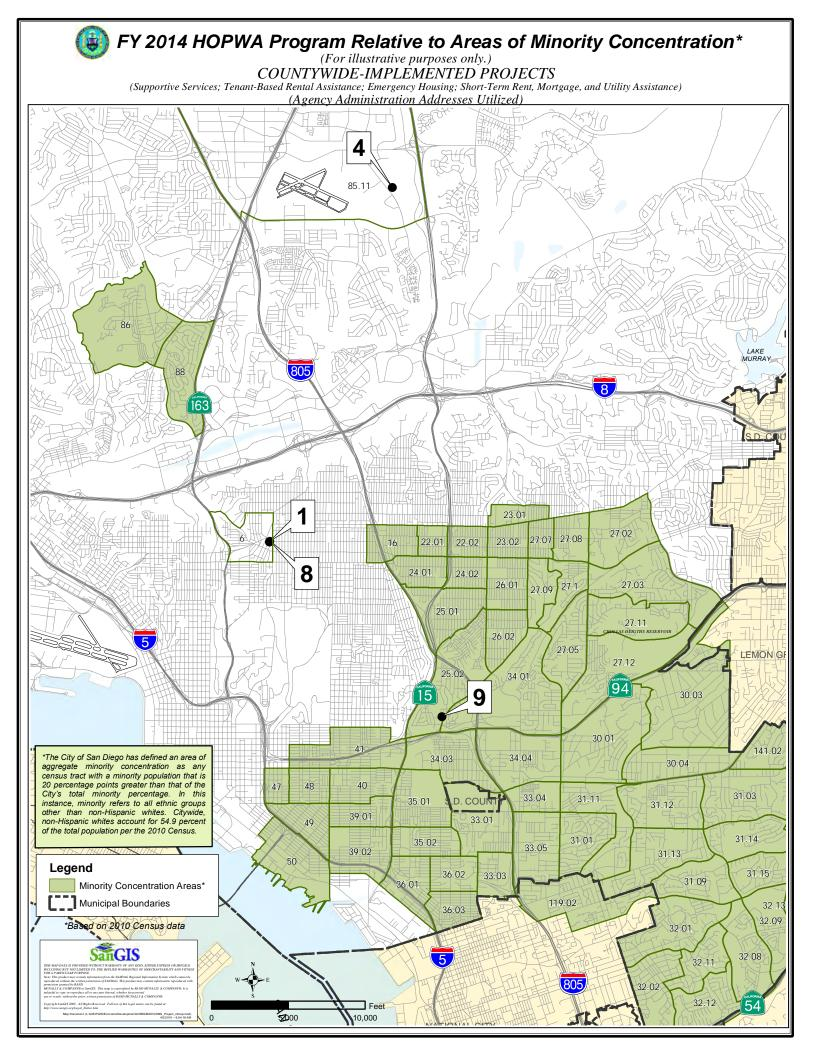
Low/Mod (LMI) 2000 Census Tracts\*

\*Based on 2000 Census data. Identified LMI tracts

Municipal Boundaries

may change with 2010 Census data.





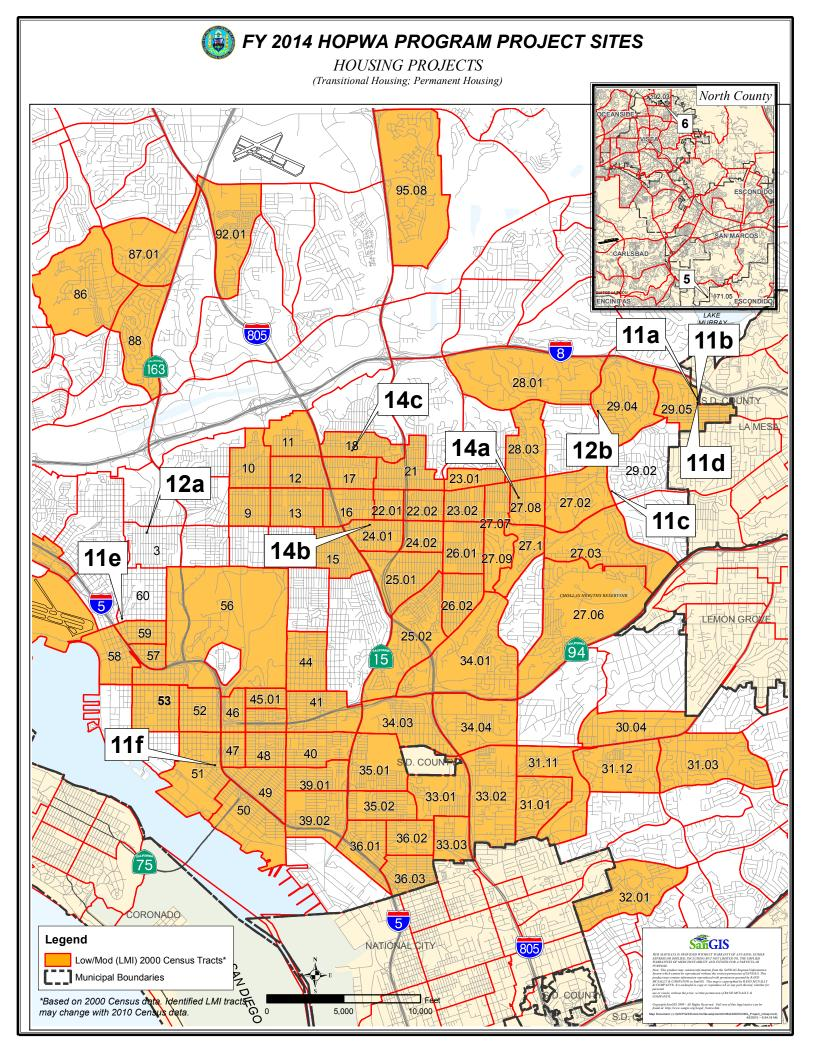


## CITY OF SAN DIEGO HOPWA-FUNDED HOUSING PROJECTS IN IMPLEMENTATION IN FISCAL YEAR 2014

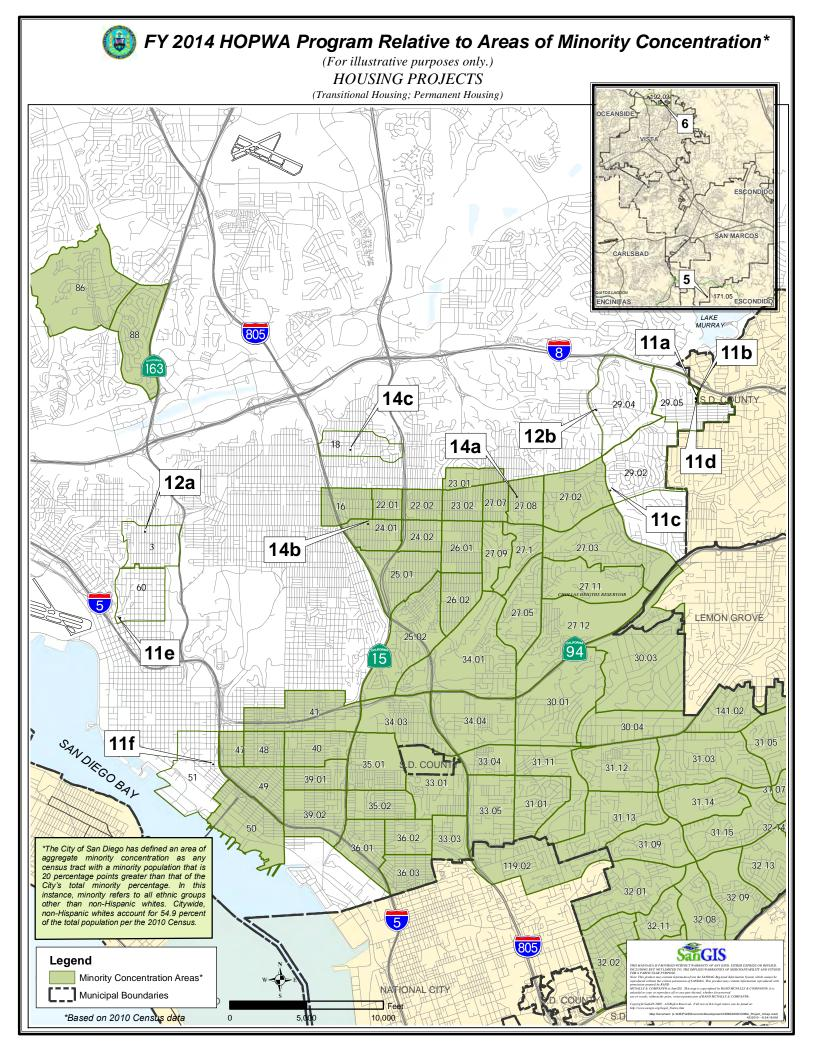


Map #	IDIS#	Agency	Project	Street Number	Street Name	City	State	Project ZIP	Council District	Project Census Tract
5	6501	Fraternity House	Fraternity House	20702	Elfin Forest Road	Escondido	CA	92029	N/A	171.10
6	6502	Fraternity House	Michaelle House	687	Rivera Court	Vista	CA	92084	N/A	192.03
11a	6506	St. Vincent de Paul	Josue Homes I, II, III, IV, V, & VI	5120	70th Street	San Diego	CA	92115	7	29.05
11b	6506	St. Vincent de Paul	Josue Homes I, II, III, IV, V, & VI	5126	70th Street	San Diego	CA	92115	7	29.05
11c	6506	St. Vincent de Paul	Josue Homes I, II, III, IV, V, & VI	4281	College Avenue	San Diego	CA	92115	7	29.02
11d	6506	St. Vincent de Paul	Josue Homes I, II, III, IV, V, & VI	6986	Saranac Street	San Diego	CA	92120	7	29.05
11e	6506	St. Vincent de Paul	Josue Homes I, II, III, IV, V, & VI	2513	Union Street	San Diego	CA	92101	2	60.00
11f	6506	St. Vincent de Paul	Josue Homes I, II, III, IV, V, & VI	24	17th Street	San Diego	CA	92101	2	51.00
12a	6505	Stepping Stone of San Diego	Enya House	106	Robinson Avenue	San Diego	CA	92103	3	3.00
12b	6505	Stepping Stone of San Diego	Enya House	5046	Rockford Drive	San Diego	CA	92115	7	29.04
14a	6498	Townspeople	Housing Operations	4242	51st Street	San Diego	CA	92115	7	27.08
14b	6498	Townspeople	Housing Operations	3845	Wilson Avenue	San Diego	CA	92104	3	24.01
14c	6498	Townspeople	Housing Operations	4637	34th Street	San Diego	CA	92116	3	18.00











## CITY OF SAN DIEGO HOPWA-FUNDED SUPPORTIVE SERVICES PROJECTS IN IMPLEMENTATION IN FISCAL YEAR 2014



Map#	IDIS#	Agency	Project	Street Number	Street Name	City	State	Project ZIP	Council District	Project Census Tract
2a	6499	Community HousingWorks	Residential Services Coordinator	235	Via Pelicano Way	Oceanside	CA	92057	N/A	185.13
2b	6499	Community HousingWorks	Residential Services Coordinator	1115	Tremont Street	Oceanside	CA	92054	N/A	182.00
3	6508	County of San Diego	HIV, STD, and Hepatitis Branch Case Management Program (HHSA)	3851	Rosecrans Street	San Diego	CA	92110	2	65.00
10	6503	South Bay Community Services	Residential Services Coordinator	135	Averil Road	San Ysidro	CA	92173	8	100.12
13	6504	Stepping Stone of San Diego	Central Avenue Sober Living	3767	Central Avenue	San Diego	CA	92105	3	24.02
15	6510	Being Alive San Diego	Information and Referral Program	4070	Centre Street	San Diego	CA	92103	3	6.00



