ENVIRONMENTAL SERVICES



| CIP Number | Project Title | FY 2006 Amount | Total Project Cost | Description |
|---------------|--|-------------------|-----------------------|---|
| 32-023.0 | Chollas Landfill Photovoltaic \$ Project | - \$ | 1,005,000 | This project has been postponed and will not be published until the project viability and scope of work have been more fully developed. The total project cost is estimated to be \$1,005,000, which is fully funded. |

Energy Program Subtotal \$

Enviro. Protection

Environmental Services

| CIP Number | Project Title | FY 2006 Amount | Total Project Cost | Description |
|---------------|--|-------------------|-----------------------|---|
| 33-084.0 | Underground Hazardous \$ Materials Storage Tanks | - \$ | 15,485,984 | This project is extended through Fiscal Year 2016. The total project cost to bring Underground Storage Tank systems into compliance with State and federal regulations is now \$15,485,984, of which \$3,839,500 is currently unidentified. |

Enviro. Protection Subtotal \$

Facilities - Eng

Environmental Services

| CIP | | FY 2006 | Total | Description | |
|----------------------|---|---------|--------------|-------------|--|
| Number Project Title | | Amount | Project Cost | | |
| 37-017.0 | City Facility Energy Efficiency Improvements | \$ | 1,930,000 \$ | 2,230,000 | Califormia Energy Commission Loan funds have been rescheduled from Fiscal Year 2005 to Fiscal Year 2006. |

Facilities - Eng Subtotal \$ 1,930,000

Refuse Disposal

Environmental Services

| CIP Number | Project Title | FY 2006 Amount | Total Project Cost | Description |
|---------------|--|-------------------|-----------------------|--|
| 32-017.0 | Annual Allocation - Groundwater Monitoring Network | \$ 230,000 \$ | 230,000 | This project is extended through Fiscal Year 2016. The project received \$230,000 in Refuse Disposal Funds for Fiscal Year 2006. The total project cost for annual allocations is reflective of the Fiscal Year 2006 budget only. In addition, annual allocations do not show prior year appropriations in the budget. |

Summary of Project Changes

Environmental Services

| CIP | Decision Tide | FY 2006 | Total | Dagginting |
|----------|--|--------------------|--------------|---|
| | Project Title | Amount | Project Cost | Description |
| 37-004.0 | Annual Allocation - Minor Landfill Requirements | \$ 230,000 \$ | 230,000 | This project is extended through Fiscal Year 2016. This project received \$230,000 in Refuse Disposal Funds for Fiscal Year 2006. The total project cost for annual allocations is reflective of the Fiscal Year 2006 budget only. In addition, annual allocations do not show prior year appropriations in the budget. |
| 32-011.0 | Arizona Landfill - Closure | \$ 55,000 \$ | 2,026,975 | This project received \$55,000 in Enterprise funds in Fiscal Year 2006. This project received \$55,000 in Refuse Disposal Funds for Fiscal Year 2006. This project is extended through Fiscal Year 2016. The total project cost is now \$2,026,975. |
| 32-022.0 | Arizona Landfill Gas Utilization | \$ 550,000 \$ | 2,050,000 | This project is extended through Fiscal Year 2007. This project received \$550,000 in Refuse Disposal Funds for Fiscal Year 2006. |
| 32-021.0 | Environmental Services Department Operations Yard Improvements | \$ 241,000 \$ | 673,700 | This project received \$241,000 in Refuse Disposal Funds for Fiscal Year 2006. No significant changes to this project for Fiscal Year 2006. |
| 37-254.0 | Future Landfill and Transfer Facility | \$ 1,750,000 \$ | 35,747,699 | This project is extended through Fiscal Year 2016. This project received \$1,750,000 in Refuse Disposal Funds for Fiscal Year 2006. The total project cost is now \$35,747,699, of which \$18,176,449 is currently unidentified. |
| 32-004.0 | Miramar Landfill - Fee Booth Modifications | \$ - \$ | 900,000 | This project is anticipated to be completed in Fiscal Year 2006. |
| 32-028.0 | Mission Bay Landfill Site Assessment | \$ 250,000 \$ | 900,000 | This project received \$250,000 in Refuse Disposal Funds for Fiscal Year 2006. The total project cost for an updated assessment of potential impacts to public health and the environment from this closed landfill site is now \$900,000. |
| 32-018.0 | South Chollas Landfill - Gas Upgrades | \$ 36,000 \$ | 911,000 | This project is extended through Fiscal Year 2016. This project received \$36,000 in Refuse Disposal Funds for Fiscal Year 2006. The total project cost is now \$911,000. |
| 32-020.0 | South Chollas Landfill - Improvements | \$ - \$ | 1,979,400 | No significant changes to this project for Fiscal Year 2006. |

Refuse Disposal

Refuse Disposal

| CIP | | FY 2006 | Total | |
|----------|---|--------------------|--------------|--|
| Number | Project Title | Amount | Project Cost | Description |
| 32-024.0 | South Miramar Landfill Slopes | \$ - \$ | 3,000,000 | No significant changes to this project for Fiscal Year 2006. This project is scheduled to begin in Fiscal Year 2007. |
| 32-010.0 | Unclassified Disposal/Burn Site Closures | \$ 500,000 \$ | 2,433,000 | This project is extended through Fiscal Year 2016. This project received \$500,000 in Refuse Disposal Funds for Fiscal Year 2006. This project has been changed from an annual allocation to regular funding. The total project cost is now \$2,433,000. |
| 32-014.0 | West Miramar Phase II - Landfill Gas System | \$ - \$ | 3,060,000 | No significant changes to this project for Fiscal Year 2006. |
| 37-056.0 | West Miramar Refuse Disposal Facility - Phase II | \$ 1,225,000 \$ | 52,806,178 | This project is extended through Fiscal Year 2016. This project received \$1,225,000 in Refuse Disposal Funds for Fiscal Year 2006. The total project cost is \$52,806,178. |
| | Refuse Disposal Subtotal | \$ 5,067,000 | | |
| Subtota | l for Environmental Services | \$ 6,997,000 | | |
| Tota | l for Environmental Services | \$ 6,997,000 | | |

^{*} A project that is in italics indicates that the project contains phased funding. The department subtotal includes phase-funded amounts; the department total excludes phase-funded amounts.

Unfunded Needs List

| Environmental Services | | | Enviro. Protection |
|------------------------|---------|---------|--------------------|
| | Funding | Funding | _ |

| Environr | nental Services | | | | Enviro. Protection |
|----------|---|----|-------------|-------------|---|
| | | | Funding | Funding | |
| CIP | | | Required in | Required in | |
| Number | Project Title | FY | 2006-2007 F | Y2008-2016 | Description |
| 33-084.0 | Underground Hazardous Materials Storage Tanks | \$ | 533,000 \$ | 3,306,500 | This project is responsible for keeping all 116 City owned and operated petroleum underground and aboveground storage tanks in compliance with federal, State and local laws and regulations. Upgrades to meet the requirements of SB 989 were completed December 31, 2003. Site assessment and mitigation (SA/M) of leaking underground storage tanks (USTs) is required to protect the environment and the health and safety of citizens. Non-compliance with SA/M requirements will make the City ineligible for reimbursement of cleanup costs from the State Water Resources Control Board's (SWRCB) UST Cleanup Fund. Fines and penalties of up to \$25,000 per day per site may be levied for non-compliance. Projects required in Fiscal Year 2006 to meet SB 989 mandates and to meet SA/M mandates from the San Diego County Department of Environmental Health and maintain eligibility for SWRCB UST Cleanup Fund will be funded from the responsible department's operating budget or with continuing appropriation funds. |
| | Enviro. Protection Subtotal | \$ | 533,000 \$ | 3,306,500 | |

| Environr | nental Services | | | | Refuse Disposal |
|----------|------------------------------|----|------------------|------------|--|
| | | | Funding | Funding | _ |
| CIP | | | Required in Re | equired in | |
| Number | Project Title | F | Y2006-2007 FY20 | 008-2016 | Description |
| 37-254.0 | Future Landfill and Transfer | \$ | 3,926,549 \$ 14, | ,249,900 | The City must continue to plan and |
| | Facility | | | | search for a new landfill or transfer |
| | | | | | station site. The unfunded needs are for |
| | | | | | the anticipated expense associated with |
| | | | | | land acquisition. |

Refuse Disposal Subtotal \$ 3,926,549 \$ 14,249,900 Environmental Services Total \$ 4,459,549 \$ 17,556,400

Energy Program

32-023.0 Chollas Landfill Photovoltaic Project

Council District: 4 Community Plan: Mid-City




Description: This project provides for up to one megawatt of power generation from solar photovoltaic panels located at the South Chollas landfill.

Justification: This project will demonstrate the use of renewable and sustainable energy resources on a brownfield and will reduce the amount of energy consumed from the local utility company at the Chollas Operations Yard.

Operating Budget Effect: The operating budget effect is estimated to be minimal.

Relationship to General and Community Plans: This project implements the Mid-City Community's Plan, and it is in conformance with the City's Progress Guide and General Plan.

Scheduling: This design/build project was scheduled to begin in Fiscal Year 2005 and continue through Fiscal Year 2008 using continuing appropriations.





| | Expenditures by Revenue Source | | | | | | | | | | | |
|--------------------|--------------------------------|-----------|--------|--------|--------|--------|-----------|--|--|--|--|--|
| Revenue Source/Tag | Exp/Enc | Con Appn | FY2006 | FY2007 | FY2008 | FY2009 | FY2010 | | | | | |
| ENTFND | | 1,005,000 | | | | | | | | | | |
| Total | | 1,005,000 | | | | | | | | | | |
| Work Codes | | CD | | | | | | | | | | |
| Revenue Source/Tag | FY2011 | FY2012 | FY2013 | FY2014 | FY2015 | FY2016 | Total | | | | | |
| ENTFND | | | | | | | 1,005,000 | | | | | |
| Total | | | | | | | 1,005,000 | | | | | |
| Work Codes | | | | | | | | | | | | |

Contact: John Helminski E-Mail: jhelminski@sandiego.gov Phone: 858-492-6002

Enviro. Protection

33-084.0 Underground Hazardous Materials Storage Tanks

Council District: Citywide Community Plan: Citywide



Description: This project provides for implementing the Citywide Underground Hazardous Materials Storage Tank Master Plan. The master plan addresses the removal, installation, closure, site assessment and mitigation, replacement, testing, and rehabilitation of approximately 116 existing tanks. All of the existing storage tanks have been removed or upgraded to meet current regulatory requirements. Site assessment and mitigation activities related to 42 unauthorized releases are ongoing to maintain regulatory compliance, eligibility for State reimbursement, protection of groundwater and public health and safety.

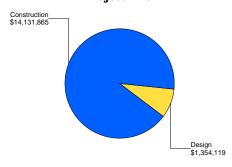
Justification: The State Underground Storage of Hazardous Substances Law (Sher Bill AB 1362) was passed in September 1983. The law establishes guidelines for the design, installation, rehabilitation, testing and maintenance of tanks. On January 1, 2000, SB 989 became law and changed the Underground Storage Tank (UST) regulations mandating additional upgrades at 36 City fueling facilities. The deadline for compliance was December 31, 2003. Non-compliance with UST laws or site assessment and mitigation (SA/M) requirements may make the City ineligible for reimbursement of \$4,000,000 for current and future SA/M costs as well as liable for civil penalties of up to \$25,000 per day per site.

Operating Budget Effect: The operating budget effect is estimated to be minimal.

Relationship to General and Community Plans: This project is in conformance with the City's Progress Guide and General Plan.

Scheduling: Design and construction were scheduled in Fiscal Years 1991 through 1997 and again in Fiscal Years 1999, 2000, 2003, 2004, and 2005, using continuing appropriations. The majority of UST work scheduled involves repairs and upgrades that do not require design or construction and will be funded from the responsible department's operating budget. SA/M required during Fiscal Year 2006 will be funded with continuing appropriation funds. Funding is requested for Fiscal Years 2007 and beyond to maintain the City's compliance with all, increasingly stringent, State and federal laws and regulations regarding operation of underground and aboveground storage tanks and related SA/M, and to ensure eligibility for the State Water Resources Control Board's UST Cleanup Fund.

Expenditure by Work Code Project Life





| | Expenditures by Revenue Source | | | | | | | | | |
|----------------------|--------------------------------|----------|---------|---------|---------|---------|------------|--|--|--|
| Revenue Source/Tag | Exp/Enc | Con Appn | FY2006 | FY2007 | FY2008 | FY2009 | FY2010 | | | |
| ARPRT AS | 1,466,326 | | | | | | | | | |
| CAPOTH | 4,114,943 | | | | | | | | | |
| CAPOUT | 2,402,125 | | | | | | | | | |
| CITYGF | 501,524 | | | | | | | | | |
| ENTFND | 274 | | | | | | | | | |
| EQUIP | 917,000 | | | | | | | | | |
| FDGRNT US | 377,792 | 255,271 | | | | | | | | |
| FED-RS US | 183,120 | | | | | | | | | |
| GSFIFD | 1,065,186 | | | | | | | | | |
| NCF SEWER-R | 78,095 222,707 | 48,171 | | | | | | | | |
| SEWER-R STAD | 13,950 | 48,1/1 | | | | | | | | |
| Unidentified Funding | 13,930 | | | 533,000 | 533,000 | 420,000 | 392,500 | | | |
| Total | 11,343,042 | 303,442 | | 533,000 | 533,000 | 420,000 | 392,500 | | | |
| Work Codes | CD | С | | CD | CD | CD | CD | | | |
| Revenue Source/Tag | FY2011 | FY2012 | FY2013 | FY2014 | FY2015 | FY2016 | Total | | | |
| ARPRT AS | | | | | | | 1,466,326 | | | |
| САРОТН | | | | | | | 4,114,943 | | | |
| CAPOUT | | | | | | | 2,402,125 | | | |
| CITYGF | | | | | | | 501,524 | | | |
| ENTFND | | | | | | | 274 | | | |
| EQUIP | | | | | | | 917,000 | | | |
| FDGRNT US | | | | | | | 633,063 | | | |
| FED-RS US | | | | | | | 183,120 | | | |
| GSFIFD | | | | | | | 1,065,186 | | | |
| NCF | | | | | | | 78,095 | | | |
| SEWER-R | | | | | | | 270,878 | | | |
| STAD | | | | | | | 13,950 | | | |
| Unidentified Funding | 326,500 | 326,500 | 326,500 | 326,500 | 327,500 | 327,500 | 3,839,500 | | | |
| Total | 326,500 | 326,500 | 326,500 | 326,500 | 327,500 | 327,500 | 15,485,984 | | | |
| Work Codes | CD | CD | CD | CD | CD | CD | | | | |

Contact: Theodore Olson E-Mail: tolson@sandiego.gov Phone: 858-573-1266

Facilities - Eng

37-017.0 City Facility Energy Efficiency Improvements

Council District: Citywide Community Plan: Citywide



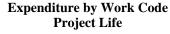
Description: This project provides for the installation of energy efficient measures in the City's General Fund Facilities.

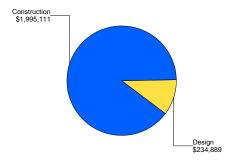
Justification: This project provides for installation of energy efficient equipment in various General Fund facilities, a reduction of the City's backlog of deferred maintenance, and an annual energy savings of approximately \$200,000 through cost avoidance. These facilities include branch libraries, police substations and swimming pools throughout the City of San Diego.

Operating Budget Effect: None.

Relationship to General and Community Plans: This project is in conformance with the City's Progress Guide and General Plan.

Scheduling: The installation of the energy efficiency improvements began in Fiscal Year 2004 with an anticipated completion date of December 2005.







| | Expenditures by Revenue Source | | | | | | | | | |
|--------------------|--------------------------------|----------|-----------|--------|--------|--------|-----------|--|--|--|
| Revenue Source/Tag | Exp/Enc | Con Appn | FY2006 | FY2007 | FY2008 | FY2009 | FY2010 | | | |
| OTHER SL | 67,700 | 232,300 | 1,930,000 | | | | | | | |
| Total | 67,700 | 232,300 | 1,930,000 | | | | | | | |
| Work Codes | CD | CD | С | | | | | | | |
| Revenue Source/Tag | FY2011 | FY2012 | FY2013 | FY2014 | FY2015 | FY2016 | Total | | | |
| OTHER SL | | | | | | | 2,230,000 | | | |
| Total | | | | | | | 2,230,000 | | | |
| Work Codes | | | | | | | | | | |

Contact: John Helminski E-Mail: jhelminski@sandiego.gov Phone: 858-492-6002

32-017.0 Annual Allocation - Groundwater Monitoring Network

Council District: Citywide Community Plan: Citywide



Description: This annual allocation provides for minor improvements to existing Groundwater Monitoring Networks at all closed and operating landfills managed by the City of San Diego. Such improvements may include new facilities to monitor groundwater, preparation of reports necessary to modify the groundwater monitoring programs, or potential groundwater mitigation measures.

Justification: This annual allocation provides the flexibility necessary to respond to operational issues and possible changes in the Groundwater Monitoring Program required by Title 23, Chapter 15, Article 5 of the California Code of Regulations.

Operating Budget Effect: None.

Relationship to General and Community Plans: This project is in conformance with the City's Progress Guide and General Plan.

Scheduling: Projects are scheduled on a priority basis.

Expenditure by Work Code Project Life



| | Expenditures by Revenue Source | | | | | | | | | | |
|--------------------|--------------------------------|----------|---------|---------|---------|---------|---------|--|--|--|--|
| Revenue Source/Tag | Exp/Enc | Con Appn | FY2006 | FY2007 | FY2008 | FY2009 | FY2010 | | | | |
| ENTFND | | | 230,000 | 230,000 | 230,000 | 250,000 | 250,000 | | | | |
| Total | | | 230,000 | 230,000 | 230,000 | 250,000 | 250,000 | | | | |
| Work Codes | | | | | | | | | | | |
| Revenue Source/Tag | FY2011 | FY2012 | FY2013 | FY2014 | FY2015 | FY2016 | Total | | | | |
| ENTFND | 250,000 | 270,000 | 270,000 | 270,000 | 290,000 | 290,000 | 230,000 | | | | |
| Total | 250,000 | 270,000 | 270,000 | 270,000 | 290,000 | 290,000 | 230,000 | | | | |
| Work Codes | | | | | | | | | | | |

Refuse Disposal

37-004.0 Annual Allocation - Minor Landfill Requirements



Council District: Citywide Community Plan: Citywide

Description: This annual allocation provides for minor improvements to existing sanitary landfills to comply with operating permits and regulatory requirements. Such improvements may include fencing, access roads, drains, small structures, and environmental protection projects.

Justification: This project provides the flexibility for timely initiation of minor improvements and construction needed to meet operational and regulatory requirements.

Operating Budget Effect: The operating budget effect will be determined upon identification of specific projects.

Relationship to General and Community Plans: This project is in conformance with the City's Progress Guide and General Plan.

Scheduling: Projects are scheduled on a priority basis.

Expenditure by Work Code Project Life



| | Expenditures by Revenue Source | | | | | | | | | | |
|------------------|--------------------------------|---------|----------|---------|---------|---------|---------|---------|--|--|--|
| Revenue Source/7 | Гад | Exp/Enc | Con Appn | FY2006 | FY2007 | FY2008 | FY2009 | FY2010 | | | |
| ENTFND | | | | 230,000 | 230,000 | 230,000 | 250,000 | 250,000 | | | |
| То | tal | | | 230,000 | 230,000 | 230,000 | 250,000 | 250,000 | | | |
| Work Codes | | | | | | | | | | | |
| Revenue Source/T | Гад | FY2011 | FY2012 | FY2013 | FY2014 | FY2015 | FY2016 | Total | | | |
| ENTFND | | 250,000 | 270,000 | 270,000 | 270,000 | 290,000 | 290,000 | 230,000 | | | |
| 7 | Total | 250,000 | 270,000 | 270,000 | 270,000 | 290,000 | 290,000 | 230,000 | | | |
| Work Codes | | | | | | | | | | | |

32-011.0 Arizona Landfill - Closure

Council District: 3 Community Plan: Balboa Park



Description: This project provides for modifications to the existing landfill gas collection system to enhance operations and maintain regulatory compliance. The project also provides for assessment and installation of an alternative energy generation project fueled by landfill gas.

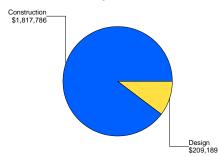
Justification: Federal and State waste disposal legislation require proper environmental safeguards to control landfill gas.

Operating Budget Effect: None.

Relationship to General and Community Plans: This project is consistent with the Balboa Park Master Plan, and it is in conformance with the City's Progress Guide and General Plan.

Scheduling: Design began in Fiscal Year 1995 and will continue through each phase of the project. Construction began in Fiscal Year 1995 and will continue through Fiscal Year 2016.

Expenditure by Work Code Project Life





| | Expenditures by Revenue Source | | | | | | | | | | |
|--------------------|--------------------------------|----------|--------|--------|--------|--------|-----------|--|--|--|--|
| Revenue Source/Tag | Exp/Enc | Con Appn | FY2006 | FY2007 | FY2008 | FY2009 | FY2010 | | | | |
| ENTFND | 985,841 | 361,134 | 55,000 | 55,000 | 55,000 | 60,000 | 60,000 | | | | |
| Total | 985,841 | 361,134 | 55,000 | 55,000 | 55,000 | 60,000 | 60,000 | | | | |
| Work Codes | CD | CD | CD | CD | CD | CD | CD | | | | |
| Revenue Source/Tag | FY2011 | FY2012 | FY2013 | FY2014 | FY2015 | FY2016 | Total | | | | |
| ENTFND | 60,000 | 65,000 | 65,000 | 65,000 | 70,000 | 70,000 | 2,026,975 | | | | |
| Total | 60,000 | 65,000 | 65,000 | 65,000 | 70,000 | 70,000 | 2,026,975 | | | | |
| Work Codes | CD | CD | CD | CD | CD | CD | | | | | |

Refuse Disposal

32-022.0 Arizona Landfill Gas Utilization

Council District: 3 Community Plan: Balboa Park

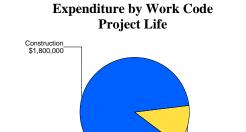
Description: This project provides for design and construction of improvements necessary to make beneficial use of the landfill gas currently being flared at this site.

Justification: This project will demonstrate the use of renewable energy resources and will reduce the amount of energy consumed from the local utility company at park facilities in the vicinity.

Operating Budget Effect: The operating budget effect is estimated to be minimal.

Relationship to General and Community Plans: This project is in conformance with the Balboa Park Master Plan, and it is in conformance with the City's Progress Guide and General Plan.

Scheduling: Design is scheduled to begin in Fiscal Year 2006, with construction scheduled through Fiscal Year 2007.





| | Expenditures by Revenue Source | | | | | | | | | |
|--------------------|--------------------------------|-----------|---------|---------|--------|--------|-----------|--|--|--|
| Revenue Source/Tag | Exp/Enc | Con Appn | FY2006 | FY2007 | FY2008 | FY2009 | FY2010 | | | |
| ENTFND | | 1,250,000 | 550,000 | 250,000 | | | | | | |
| Total | | 1,250,000 | 550,000 | 250,000 | | | | | | |
| Work Codes | | CD | С | C | | | | | | |
| Revenue Source/Tag | FY2011 | FY2012 | FY2013 | FY2014 | FY2015 | FY2016 | Total | | | |
| ENTFND | | | | | | | 2,050,000 | | | |
| Total | | | | | | | 2,050,000 | | | |
| Work Codes | | | | | | | | | | |

Contact: Ray A. Purtee E-Mail: rpurtee@sandiego.gov Phone: 858-573-1208

Refuse Disposal

32-021.0 Environmental Services Department Operations Yard Improvements

Council District: 5 Community Plan: University



Description: This project provides for improvements to the Environmental Services Operations Yard located at 8353 Miramar Place.

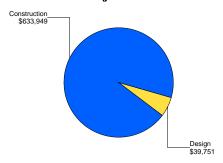
Justification: New pavement is needed to support heavy equipment and other upgrades necessary for yard security, safety and stormwater runoff.

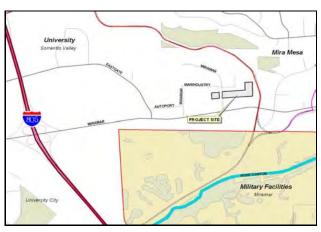
Operating Budget Effect: None.

Relationship to General and Community Plans: This project is consistent with the University Community Plan, and it is in conformance with the City's Progress Guide and General Plan.

Scheduling: Design and construction of various improvements occurred in Fiscal Year 2004 and will continue through 2006.

Expenditure by Work Code Project Life





| Expenditures by Revenue Source | | | | | | | | | |
|--------------------------------|---------|----------|---------|--------|--------|--------|---------|--|--|
| Revenue Source/Tag | Exp/Enc | Con Appn | FY2006 | FY2007 | FY2008 | FY2009 | FY2010 | | |
| ENTFND | 43,059 | 389,641 | 241,000 | | | | | | |
| Total | 43,059 | 389,641 | 241,000 | | | | | | |
| Work Codes | CD | CD | CD | | | | | | |
| Revenue Source/Tag | FY2011 | FY2012 | FY2013 | FY2014 | FY2015 | FY2016 | Total | | |
| ENTFND | | | | | | | 673,700 | | |
| Total | | | | | | | 673,700 | | |
| Work Codes | | | | | | | | | |

Contact: Chuck Woolever E-Mail: cwoolever@sandiego.gov Phone: 858-526-2352

Refuse Disposal

37-254.0 Future Landfill and Transfer Facility

Council District: Citywide Community Plan: Citywide



Description: This project provides for developing a new landfill and transfer facility, including acquiring land; designing and constructing entry roads and drainage systems; excavating, stockpiling and spreading earthen materials; and purchasing mitigation property.

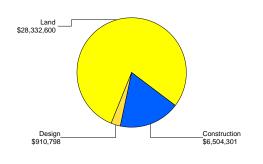
Justification: The City must continue to have adequate disposal facilities for the solid waste it generates each year. Technology to recover and/or convert portions of refuse material into an energy base is being explored and developed. However, it appears that there will always be a need for landfilling part of the generated waste stream and residue from other solid waste disposal facilities.

Operating Budget Effect: None.

Relationship to General and Community Plans: The City's Progress Guide and General Plan and the community plans do not provide for this project. An amendment to these plans will be required prior to implementation.

Scheduling: Ongoing efforts are being made to identify potential sites for future landfill and transfer facilities and are scheduled to continue through Fiscal Year 2016.

Expenditure by Work Code Project Life





| | Expenditures by Revenue Source | | | | | | | | | | |
|--------------------------------|--------------------------------|-----------|-----------|------------------------|------------------------|------------------------|------------------------|--|--|--|--|
| Revenue Source/Tag | Exp/Enc | Con Appn | FY2006 | FY2007 | FY2008 | FY2009 | FY2010 | | | | |
| ENTFND Unidentified Funding | 2,751,004 | 3,070,246 | 1,750,000 | 1,000,000 3,926,549 | 1,000,000 2,035,700 | 1,000,000 2,035,700 | 1,000,000 2,035,700 | | | | |
| Total | 2,751,004 | 3,070,246 | 1,750,000 | 4,926,549 | 3,035,700 | 3,035,700 | 3,035,700 | | | | |
| Work Codes | CDL | CDL | DL | DL | DL | DL | CDL | | | | |
| Revenue Source/Tag | FY2011 | FY2012 | FY2013 | FY2014 | FY2015 | FY2016 | Total | | | | |
| ENTFND | 1,000,000 | 1,000,000 | 1,000,000 | 1,000,000 | 1,000,000 | 1,000,000 | 17,571,250 | | | | |
| Unidentified Funding | 2,035,700 | 2,035,700 | 2,035,700 | 2,035,700 | | | 18,176,449 | | | | |
| Total | 3,035,700 | 3,035,700 | 3,035,700 | 3,035,700 | 1,000,000 | 1,000,000 | 35,747,699 | | | | |
| Work Codes | CDL | CDL | CDL | CDL | CDL | CDL | | | | | |

Refuse Disposal

32-004.0 Miramar Landfill - Fee Booth Modifications

Council District: 5 Community Plan: Citywide



Description: This project provides for improvements to the Miramar Landfill entrance area, including fee booth upgrades, roadway resurfacing, landscaping, and signage.

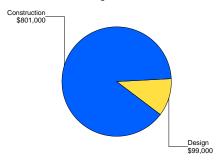
Justification: This project will allow for customers to be served more efficiently and will improve the appearance of the Miramar Landfill entrance.

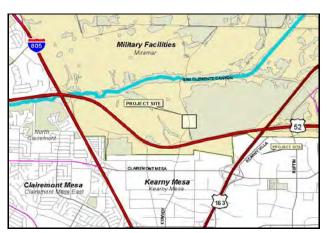
Operating Budget Effect: None.

Relationship to General and Community Plans: This project is in conformance with the City's Progress Guide and General Plan.

Scheduling: Design was completed in Fiscal Year 2002. Construction is in progress and is scheduled to be completed in Fiscal Year 2006.

Expenditure by Work Code Project Life





| Expenditures by Revenue Source | | | | | | | | | | |
|--------------------------------|---------|----------|--------|--------|--------|--------|---------|--|--|--|
| Revenue Source/Tag | Exp/Enc | Con Appn | FY2006 | FY2007 | FY2008 | FY2009 | FY2010 | | | |
| ENTFND | 541,249 | 358,751 | | | | | | | | |
| Total | 541,249 | 358,751 | | | | | | | | |
| Work Codes | CD | С | | | | | | | | |
| Revenue Source/Tag | FY2011 | FY2012 | FY2013 | FY2014 | FY2015 | FY2016 | Total | | | |
| ENTFND | | | | | | | 900,000 | | | |
| Total | | | | | | | 900,000 | | | |
| Work Codes | | | | | | | | | | |

Refuse Disposal

32-028.0 Mission Bay Landfill Site Assessment

Council District: 6 Community Plan: Mission Bay Park

Description: This project involves an assessment which will determine potential impacts the Mission Bay Landfill has on public health and the environment.

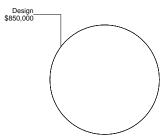
Justification: Previous assessment reports for this site were conducted in the 1980s. Newer methodologies and analysis will be used to provide a current assessment of potential impacts. Increased development of this area has resulted in increased public utilization of this landfill area.

Operating Budget Effect: None.

Relationship to General and Community Plans: This project is consistent with the Mission Bay Park Master Plan and is in conformance with the City's Progress Guide and General Plan.

Scheduling: This project began in Fiscal Year 2003 and will continue through Fiscal Year 2006.

Expenditure by Work Code Project Life





| | Expenditures by Revenue Source | | | | | | | | | |
|--------------------|--------------------------------|----------|---------|--------|--------|--------|---------|--|--|--|
| Revenue Source/Tag | Exp/Enc | Con Appn | FY2006 | FY2007 | FY2008 | FY2009 | FY2010 | | | |
| ENTFND | 500,000 | 150,000 | 250,000 | | | | | | | |
| Total | 500,000 | 150,000 | 250,000 | | | | | | | |
| Work Codes | D | D | D | | | | | | | |
| Revenue Source/Tag | FY2011 | FY2012 | FY2013 | FY2014 | FY2015 | FY2016 | Total | | | |
| ENTFND | | | | | | | 900,000 | | | |
| Total | | | | | | | 900,000 | | | |
| Work Codes | | | | | | | | | | |

32-018.0 South Chollas Landfill - Gas Upgrades

Council District: 4 Community Plan: Mid-City



Description: This project provides for modifying the existing landfill gas collection system to enhance operations and maintain regulatory compliance.

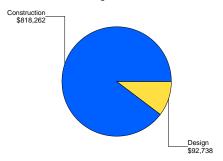
Justification: Federal and State waste disposal legislation require proper environmental safeguards to control landfill gas.

Operating Budget Effect: None.

Relationship to General and Community Plans: This project implements the Mid-City Community's Plan, and it is in conformance with the City's Progress Guide and General Plan.

Scheduling: Design and construction began in Fiscal Year 2000 and are scheduled to be completed in Fiscal Year 2016.

Expenditure by Work Code Project Life





| | Expenditures by Revenue Source | | | | | | | | | |
|--------------------|--------------------------------|----------|--------|--------|--------|--------|---------|--|--|--|
| Revenue Source/Tag | Exp/Enc | Con Appn | FY2006 | FY2007 | FY2008 | FY2009 | FY2010 | | | |
| ENTFND | 209,257 | 250,743 | 36,000 | 37,000 | 37,000 | 40,000 | 40,000 | | | |
| Total | 209,257 | 250,743 | 36,000 | 37,000 | 37,000 | 40,000 | 40,000 | | | |
| Work Codes | CD | CD | CD | CD | CD | CD | CD | | | |
| Revenue Source/Tag | FY2011 | FY2012 | FY2013 | FY2014 | FY2015 | FY2016 | Total | | | |
| ENTFND | 40,000 | 43,000 | 43,000 | 43,000 | 46,000 | 46,000 | 911,000 | | | |
| Total | 40,000 | 43,000 | 43,000 | 43,000 | 46,000 | 46,000 | 911,000 | | | |
| Work Codes | CD | CD | CD | CD | CD | CD | | | | |

Refuse Disposal

32-020.0 South Chollas Landfill - Improvements

Council District: 4 Community Plan: Mid-City



Description: This project provides for cover material, grading, drainage and site improvements at the inactive South Chollas Landfill.

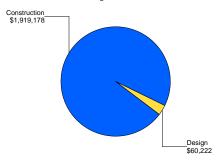
Justification: This project is required in order to maintain compliance with various State and federal regulatory requirements.

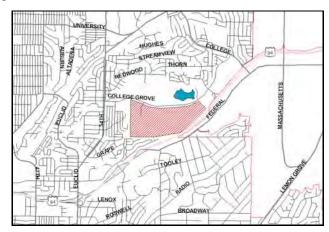
Operating Budget Effect: The operating budget effect is estimated to be minimal.

Relationship to General and Community Plans: This project implements the Mid-City Community's Plan, and it is in conformance with the City's Progress Guide and General Plan.

Scheduling: Design began in Fiscal Year 2000. Construction began in Fiscal Year 2005 and is schedule to be completed in Fiscal Year 2007.

Expenditure by Work Code Project Life





| | Expenditures by Revenue Source | | | | | | | | | | |
|--------------------|--------------------------------|-----------|--------|--------|--------|--------|-----------|--|--|--|--|
| Revenue Source/Tag | Exp/Enc | Con Appn | FY2006 | FY2007 | FY2008 | FY2009 | FY2010 | | | | |
| ENTFND | 626,114 | 1,353,286 | | | | | | | | | |
| Total | 626,114 | 1,353,286 | | | | | | | | | |
| Work Codes | CD | С | | | | | | | | | |
| Revenue Source/Tag | FY2011 | FY2012 | FY2013 | FY2014 | FY2015 | FY2016 | Total | | | | |
| ENTFND | | | | | | | 1,979,400 | | | | |
| Total | | | | | | | 1,979,400 | | | | |
| Work Codes | | | | | | | | | | | |

32-010.0 Unclassified Disposal/Burn Site Closures

Council District: Citywide Community Plan: Citywide



Description: This project provides for preliminary assessments and remediation of various burn sites and unclassified disposal sites. These sites have been identified as potential health or environmental risks.

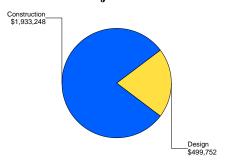
Justification: These sites require assessments to determine potential impacts to public health and the environment. Sites that are determined to pose potential impacts must be remediated to prevent those impacts.

Operating Budget Effect: None.

Relationship to General and Community Plans: This project is in conformance with the City's Progress Guide and General Plan.

Scheduling: It is anticipated that known burn sites will be addressed over the next five years. Future allocations are for potential improvement to these sites.

Expenditure by Work Code Project Life





| | Expenditures by Revenue Source | | | | | | | | | |
|--------------------|--------------------------------|----------|---------|---------|---------|---------|-----------|--|--|--|
| Revenue Source/Tag | Exp/Enc | Con Appn | FY2006 | FY2007 | FY2008 | FY2009 | FY2010 | | | |
| ENTFND | | 200,000 | 500,000 | 155,000 | 155,000 | 155,000 | 170,000 | | | |
| Total | | 200,000 | 500,000 | 155,000 | 155,000 | 155,000 | 170,000 | | | |
| Work Codes | | CD | CD | CD | CD | CD | CD | | | |
| Revenue Source/Tag | FY2011 | FY2012 | FY2013 | FY2014 | FY2015 | FY2016 | Total | | | |
| ENTFND | 170,000 | 170,000 | 185,000 | 185,000 | 185,000 | 203,000 | 2,433,000 | | | |
| Total | 170,000 | 170,000 | 185,000 | 185,000 | 185,000 | 203,000 | 2,433,000 | | | |
| Work Codes | CD | CD | CD | CD | CD | CD | | | | |

Contact: Sylvia Castillo E-Mail: scastillo@sandiego.gov Phone: 858-492-5032

Refuse Disposal

32-014.0 West Miramar Phase II - Landfill Gas System



Council District: 7 Community Plan: Citywide

Description: This project provides for a landfill gas collection system for the West Miramar Phase II Landfill.

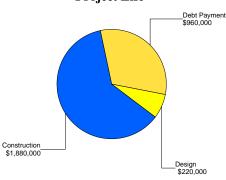
Justification: This improvement is required in order to maintain compliance with various State and federal regulatory requirements.

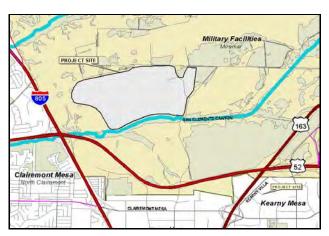
Operating Budget Effect: The operating budget effect is estimated to be minimal.

Relationship to General and Community Plans: This project is in conformance with the City's Progress Guide and General Plan.

Scheduling: Design and construction began in Fiscal Year 1996 and will continue through the life of the Landfill. Loan obligations will be repaid in Fiscal Years 2009 and 2010 with the remainder of the design and construction to occur in Fiscal Year 2011.

Expenditure by Work Code Project Life





| | Expenditures by Revenue Source | | | | | | | | | |
|--------------------|--------------------------------|----------|--------|--------|--------|---------|-----------|--|--|--|
| Revenue Source/Tag | Exp/Enc | Con Appn | FY2006 | FY2007 | FY2008 | FY2009 | FY2010 | | | |
| ENTFND | 108,177 | 291,823 | | | | 480,000 | 480,000 | | | |
| Total | 108,177 | 291,823 | | | | 480,000 | 480,000 | | | |
| Work Codes | CD | С | | | | Y | Y | | | |
| Revenue Source/Tag | FY2011 | FY2012 | FY2013 | FY2014 | FY2015 | FY2016 | Total | | | |
| ENTFND | 1,700,000 | | | | | | 3,060,000 | | | |
| Total | 1,700,000 | | | | | | 3,060,000 | | | |
| Work Codes | CD | | | | | | | | | |

Contact: Ray A. Purtee E-Mail: rpurtee@sandiego.gov Phone: 858-573-1208

37-056.0 West Miramar Refuse Disposal Facility - Phase II

Council District: 7

Community Plan: Citywide



Description: This project provides for continuing development of the West Miramar Landfill, located southwest of Marine Corps Air Station Miramar. The facility will accommodate over 35 million cubic yards of refuse fill on 807 acres. Phase II will develop the second half of the facility, including design and construction of entry roads and drainage systems, excavation, federally-mandated liner systems, and stockpiling and spreading of earthen materials. This project also includes development of the General Development Plan elements for the entire site.

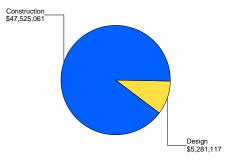
Justification: These improvements are required in order to ensure compliance with conditions set forth in the operations permit issued by the California Integrated Waste Management Board and the Regional Water Quality Control Board.

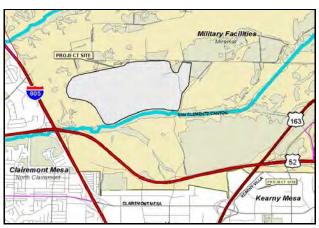
Operating Budget Effect: None.

Relationship to General and Community Plans: This project is in conformance with the City's Progress Guide and General Plan.

Scheduling: Engineering design for Phase II began in Fiscal Year 1988. Construction began in Fiscal Year 1991 and is phased through Fiscal Year 2016 to facilitate modular development as additional capacity is required.

Expenditure by Work Code Project Life





| Expenditures by Revenue Source | | | | | | | |
|--------------------------------|------------|-----------|-----------|-----------|---------|---------|------------|
| Revenue Source/Tag | Exp/Enc | Con Appn | FY2006 | FY2007 | FY2008 | FY2009 | FY2010 |
| ENTFND | 44,271,454 | 3,809,724 | 1,225,000 | 1,250,000 | 250,000 | 250,000 | 250,000 |
| Total | 44,271,454 | 3,809,724 | 1,225,000 | 1,250,000 | 250,000 | 250,000 | 250,000 |
| Work Codes | CD | CD | CD | CD | CD | CD | CD |
| Revenue Source/Tag | FY2011 | FY2012 | FY2013 | FY2014 | FY2015 | FY2016 | Total |
| ENTFND | 250,000 | 250,000 | 250,000 | 250,000 | 250,000 | 250,000 | 52,806,178 |
| Total | 250,000 | 250,000 | 250,000 | 250,000 | 250,000 | 250,000 | 52,806,178 |
| Work Codes | CD | CD | CD | CD | CD | CD | |